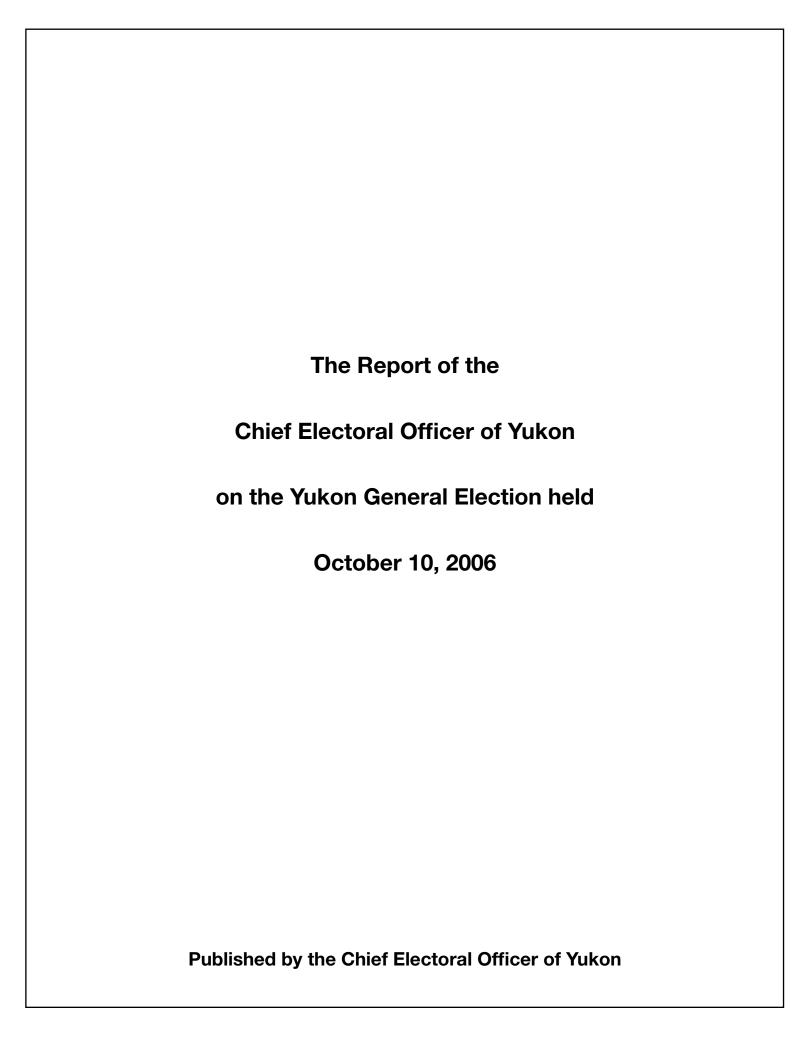


THE REPORT OF THE CHIEF ELECTORAL OFFICER OF YUKON ON

THE 2006 GENERAL ELECTION





January 15, 2007

Hon. Ted Staffen Speaker of the Legislative Assembly Yukon Legislative Assembly Whitehorse, Yukon

Dear Mr. Speaker:

I am pleased to submit the report on the results of the general election held October 10, 2006. *The Report of the Chief Electoral Officer of Yukon on the 2006 General Election* is prepared pursuant to section 315 of the *Elections Act*. It includes the number of ballots cast for each candidate for the polling divisions in every electoral district.

Yours sincerely,

Patrick L. Michael

Chief Electoral Officer

Patil L. Mila

TABLE OF CONTENTS

	Page
Election Summary	1
Results by Political Affiliation	2
Recapitulation and Comparison	
2006/2002 General Election	3
Results by Electoral District	
Electoral District of Copperbelt	4
Electoral District of Klondike	
Electoral District of Kluane	8
Electoral District of Lake Laberge	
Electoral District of McIntyre-Takhini	12
Electoral District of Mayo-Tatchun	14
Electoral District of Mount Lorne	16
Electoral District of Pelly-Nisutlin	18
Electoral District of Porter Creek Centre	20
Electoral District of Porter Creek North	22
Electoral District of Porter Creek South	24
Electoral District of Riverdale North	26
Electoral District of Riverdale South	28
Electoral District of Southern Lakes	30
Electoral District of Vuntut Gwitchin	32
Electoral District of Watson Lake	34
Electoral District of Whitehorse Centre	36
Electoral District of Whitehorse West	38

Note: AP = Advance Poll

MI= Mail-in polling division

WCC = Whitehorse Correctional Centre WGH = Whitehorse General Hospital

ELECTION SUMMARY

Premier Dennis Fentie announced on September 8, 2006 that a general election was to take place on Tuesday, October 10, 2006. The *Elections Act* requires polling day to take place on a Monday. There is, however, provision for polling day to be on the following Tuesday, if the immediately preceding Monday is a statutory holiday within the meaning of the *Interpretation Act*. Thanksgiving Day was October 9.

The Chief Electoral Officer, Patrick L. Michael, issued the writs for the general election to the returning officers on Friday, September 8, 2006.

There were 16,101 electors on the preliminary lists after enumeration. At revision on September 26 and 27, 2,155 names were added to the lists. Special revision took place on October 6 and 448 electors were present at returning offices to be added to the lists. The official lists of electors for the general election contained 18,681 names.

Nomination day was Monday, September 18. Fifty-eight candidates filed nomination papers. Each of the three registered political parties endorsed candidates in 18 electoral districts. There were also four independent candidates at this election.

Advance polls took place on Sunday and Monday, October 1 and 2, and 1,495 electors voted.

Polling day was Tuesday, October 10 and 11,304 electors voted in person. In addition, 812 electors voted by proxy, special ballot and, in one electoral district, by mail-in. Official results were certified for 18 electoral districts on October 11.

Returning officers in two electoral districts applied for judicial recounts. There was no change to the results for either the Electoral District of Porter Creek South or the Electoral District of McIntyre-Takhini at these recounts, which were conducted by a judge of the Supreme Court on October 13. The candidates with the most ballots in these electoral districts were declared elected on that date. In the remaining 16 electoral districts, the candidates with the greatest number of ballots were declared elected on October 16.

As required by subsection 117(2) of the Act, 52 candidates received refunds of their nomination deposits.

The chief electoral officer is investigating complaints concerning the election and will be reporting to the members of the Legislative Assembly on the process of enumeration, the addition of names at revision, special ballots and proxy voting, as well as conducting a general review of other election procedures, before the next general election.

RESULTS BY POLITICAL AFFILIATION

Political affiliation	Candidates nominated	Elected	Votes received	Percentage of valid votes
Independent (I) ¹	4	0	143	1.06
Yukon Liberal Party (L) ²	18	5	4,699	34.69
Yukon New Democratic Party (ND) ³	18	3	3,197	23.60
Yukon Party (YP) ⁴	18	10	5,506	40.65
TOTALS	58	18	13,545	100.00

¹I = Independent

²L = Yukon Liberal Party ³ND = Yukon New Democratic Party

⁴YP = Yukon Party

RECAPITULATION AND COMPARISON

2006/2002 General Elections

	2006	2002
Number of electoral districts	18	18
Number of polling divisions ⁵	66	73
Number of candidates	58	60
Number of electors on preliminary lists of electors ⁶	16,101	16,181
Number of electors added at revision	2,155	1,536
Number of electors removed at revision ⁷	23	16
Number of electors added on appeal	0	0
Number of electors added at special revision	448	366
Number of electors on the official lists of electors Percentage of electors added at revision Percentage of electors added at special revision	18,681 11.55 2.40	18,067 8.50 2.03
Number of electors who voted Percentage of electors who voted	13,611 72.86	14,116 78.13
Number of electors who voted at the advance polls Percentage of electors who voted at the advance polls	1,495 10.98	1,326 9.39
Number of electors who voted by mail-in Percentage of electors who voted by mail-in	14 0.10	62 0.44
Number of electors who voted by proxy Percentage of electors who voted by proxy	523 3.84	579 4.10
Number of electors who voted by special ballot Percentage of electors who voted by special ballot	275 2.02	145 1.03
Number of rejected ballots	66	112
Number of declined ballots	1	-
Number of judicial recounts	2	0

⁵The number of polling divisions includes Macaulay Lodge and Copper Ridge Place.

⁶Includes electors enumerated in hospital and correctional institutions.

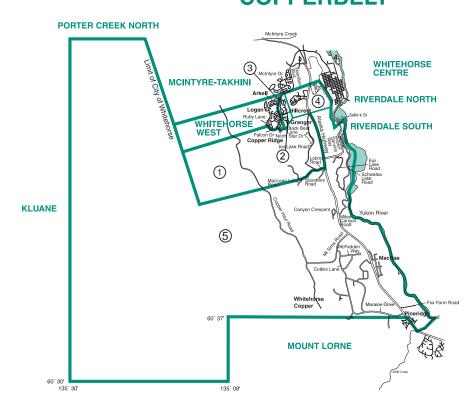
⁷Includes electors whose names have been transferred to another polling division or electoral district or whose names appear on another list of electors.

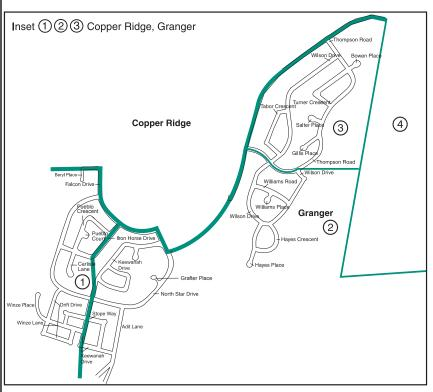
Inset ③ Hillcrest McINTYRE-TAKHINI McIntyre Drive Hamilton Boulevard 4 Sunset Drive North Sunset Drive South Early Dalton Trail Chalet Crescent Hillcrest Loc Lake Roeff 1 Loc Lake Roeff

Inset (5) Pineridge MOUNT LORNE Dawson Road (1) Harbottle Road Arkell Place Castle Drive Logan Road Logan Road

ELECTORAL DISTRICT OF COPPERBELT

CIRCONSCRIPTION DE COPPERBELT





Polling Station • Bureau de scrutin

1 _____

2 _____

3

4

5

ELECTORAL DISTRICT OF COPPERBELT

RESULTS BY POLL

Candidates:

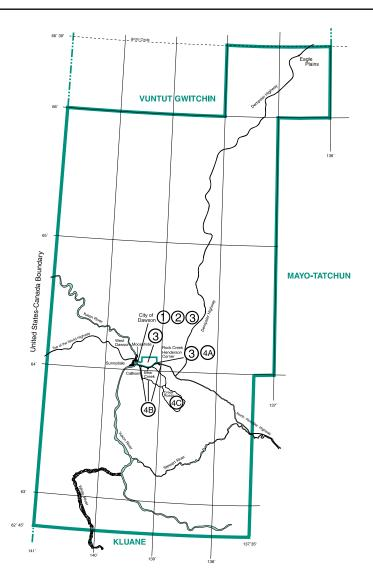
David Hedmann (ND) Arthur Mitchell (L) Russ Hobbis (YP) Returning Officer: Katherine Munro
Date of Writ: September 8, 2006
Nomination Day: September 18, 2006
Polling Day: October 10, 2006
Date of Return: October 16, 2006

Polling Stations			Candidates				
Locations	No.	David Hedmann (ND)	Arthur Mitchell (L)	Russ Hobbis (YP)	Rejected ballots	Total vote	Electors on list
Elijah Smith Elementary School	1	21	111	52	1	185	344
Elijah Smith Elementary School	2	25	164	99	2	290	414
Elijah Smith Elementary School	3	23	110	76	1	210	348
Elijah Smith Elementary School	4	68	108	49	1	226	375
Elijah Smith Elementary School	5	32	80	60	2	174	267
Selkirk Elementary School	AP	22	58	37	0	117	-
WCC	-	0	0	1	0	1	-
WGH	_	0	1	0	0	1	-
Totals	8	191	632	374	7	1,204	1,748

Majority for Arthur Mitchell (L) over

David Hedmann (ND), 441 Russ Hobbis (YP), 258

Percentage of electors who voted: 68.88 Number of electors who voted by proxy: 23



ELECTORAL DISTRICT OF

KLONDIKE

CIRCONSCRIPTION DE

KLONDIKE

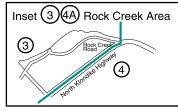
Polling Station • Bureau de scrutin

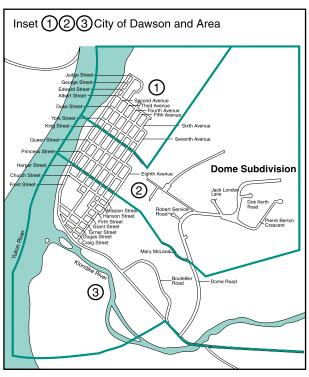
1 _____

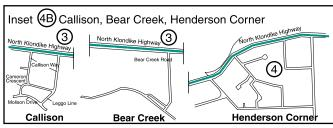
2 _____

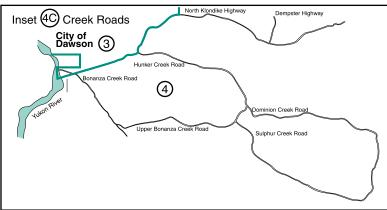
3

4









ELECTORAL DISTRICT OF KLONDIKE

RESULTS BY POLL

Candidates:

Jorn Meier (ND) Steve Taylor (L)

Glen Everitt (I)

Steve Nordick (YP)

Returning Officer: Bonnie Barber

Date of Writ: September 8, 2006

Nomination Day: September 18, 2006

Polling Day: October 10, 2006

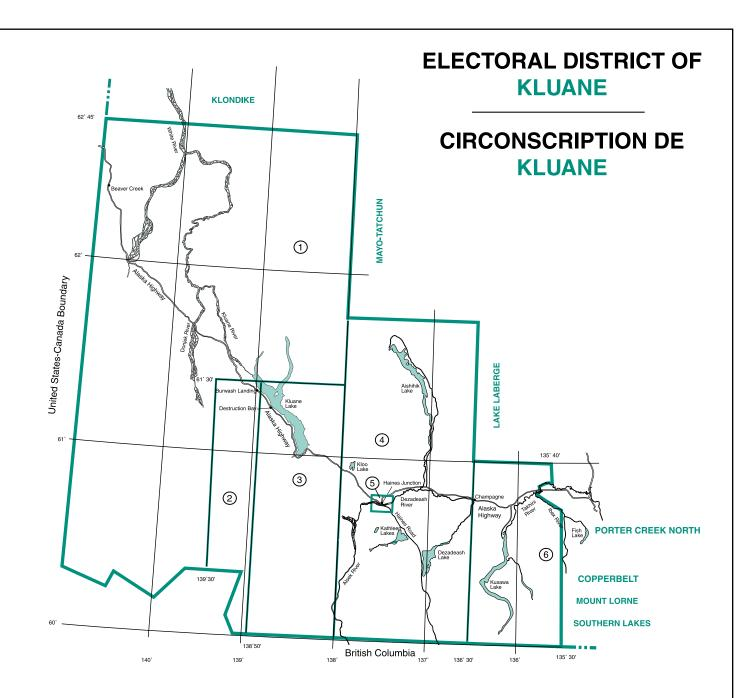
Date of Return: October 16, 2006

Polling Station	าร		Candi	idates				
Locations	No.	Jorn Meier (ND)	Steve Taylor (L)	Glen Everitt (I)	Steve Nordick (YP)	Rejected ballots	Total vote	Electors on list
Dawson City	1	50	48	15	37	3	153	238
Dawson City	2	61	26	10	93	3	193	273
Dawson City	3	65	25	11	80	1	182	294
Dawson City	4	76	20	6	103	0	205	317
Dawson City	AP	45	13	14	92	1	165	_
Totals	5	297	132	56	405	8	898	1,122

Majority for Steve Nordick (YP) over

Jorn Meier (ND), 108 Steve Taylor (L), 273 Glen Everitt (I), 349

Percentage of electors who voted: 80.04 Number of electors who voted by proxy: 98



Polling Station • Bureau de scrutin

1	_ 5
2	6
3	-

ELECTORAL DISTRICT OF KLUANE

RESULTS BY POLL

Candidates

Freddy Hutter (I) Gary McRobb (L)

Lillian Grubach-Hambrook (ND)

Jim Bowers (YP)

Returning Officer: Caroline Hayes

Date of Writ:

September 8, 2006

Nomination Day:

September 18, 2006

Polling Day:

October 10, 2006

Date of Return:

October 16, 2006

Polling Stations	3	Candidates						
Locations	No.	Freddy Hutter (I)	Gary McRobb (L)	Lillian Grubach- Hambrook (ND)	Jim Bowers (YP)	Rejected ballots	Total vote	Electors on list
Beaver Creek	1	2	27	6	14	0	49	74
Burwash Landing	2	0	21	3	6	0	30	44
Destruction Bay	3	1	23	1	19	0	44	57
Haines Junction	4	4	63	17	45	0	129	197
Haines Junction	5	7	93	36	57	2	195	271
Mendenhall	6	4	61	5	8	2	80	110
Haines Junction	AP	1	29	14	27	0	71	-
Totals	7	19	317	82	176	4	598	753

Majority for Gary McRobb (L) over

Freddy Hutter (I), 298

Lillian Grubach-Hambrook (ND), 235

Jim Bowers (YP), 141

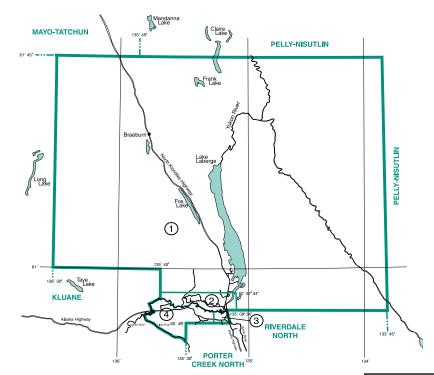
Percentage of electors who voted: 79.42 Number of electors who voted by proxy: 19

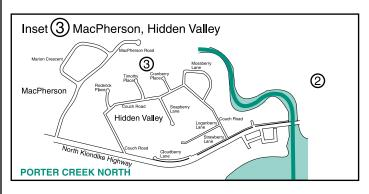
ELECTORAL DISTRICT OF

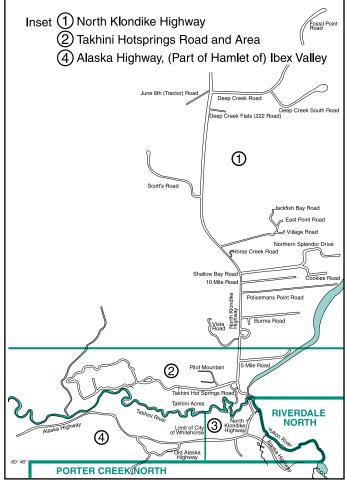
LAKE LABERGE

CIRCONSCRIPTION DE

LAC LABERGE







ELECTORAL DISTRICT OF LAKE LABERGE

RESULTS BY POLL

Candidates

Jon Breen (L) Nina Sutherland (ND)

Brad Cathers (YP)

Returning Officer: Carol Coote

Date of Writ: September 8, 2006 **Nomination Day:** September 18, 2006 **Polling Day:** October 10, 2006 Date of Return:

October 16, 2006

Polling Stations	3	Candidates					
Locations	No.	Jon Breen (L)	Nina Sutherland (ND)	Brad Cathers (YP)	Rejected ballots	Total vote	Electors on list
Hidden Valley School	1	59	28	114	1	202	274
Hidden Valley School	2	56	25	141	0	222	331
Hidden Valley School	3	50	23	117	1	191	271
Hidden Valley School	4	30	30	53	1	114	158
Selkirk Elementary School	AP	26	13	33	0	72	-
WCC	_	0	1	0	0	1	-
Totals	6	221	120	458	3	802	1,034

Majority for Brad Cathers (YP) over

Jon Breen (L), 237

Nina Sutherland (ND), 338

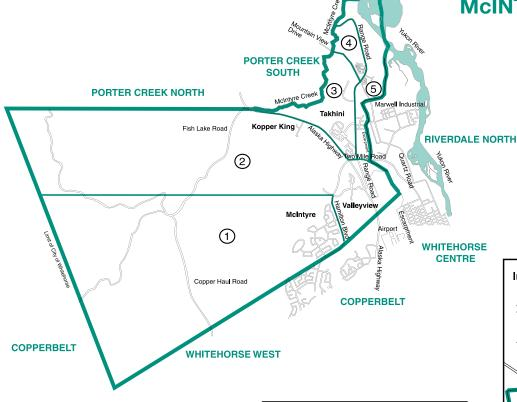
Percentage of electors who voted: 77.56 Number of electors who voted by proxy: 30

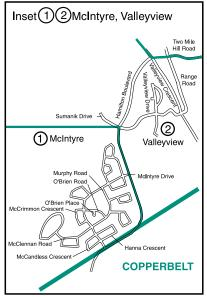
ELECTORAL DISTRICT OF

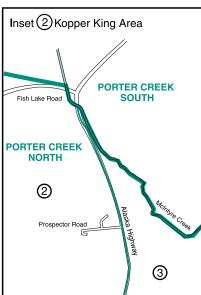
McINTYRE-TAKHINI

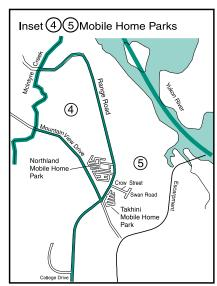
CIRCONSCRIPTION DE

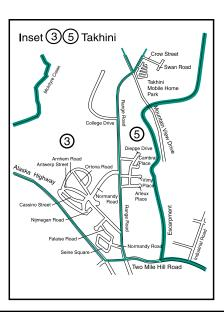
McINTYRE-TAKHINI











ELECTORAL DISTRICT OF McINTYRE-TAKHINI

RESULTS BY POLL

Candidates

Vicki Durrant (YP) John Edzerza (ND) Ed Schultz (L) Returning Officer: Linda Hilton

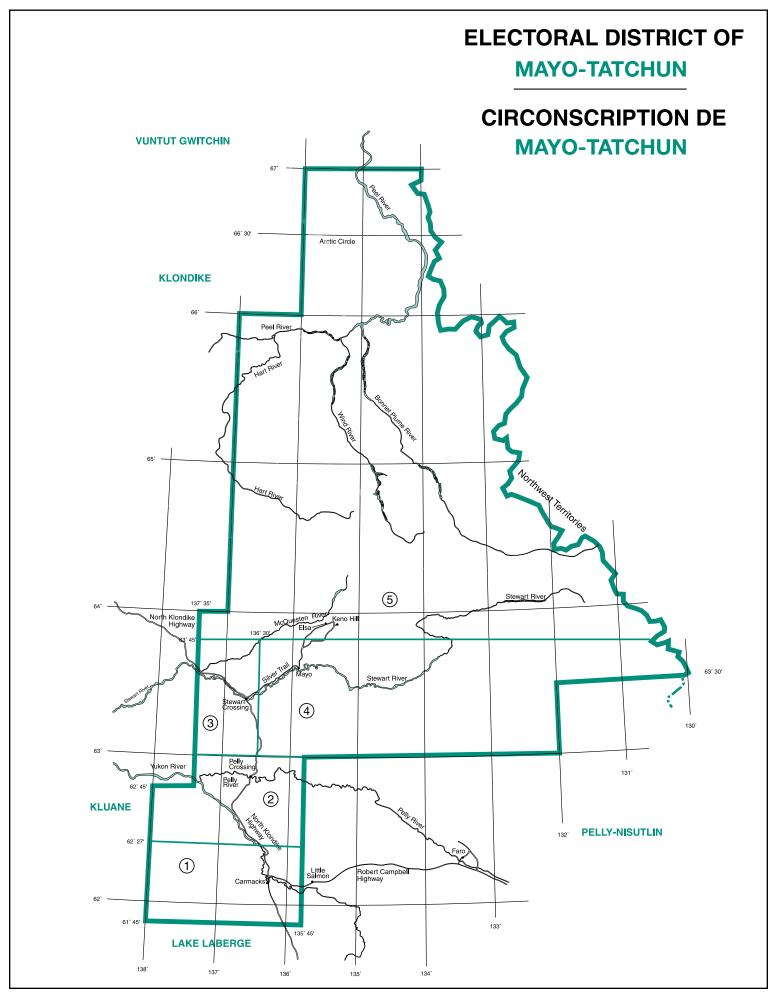
Date of Writ:September 8, 2006Nomination Day:September 18, 2006Polling Day:October 10, 2006Judicial Recount:October 13, 2006Date of Return:October 13, 2006

Polling Stations		Candidates					
Locations	No.	Vicki Durrant (YP)	John Edzerza (ND)	Ed Schultz (L)	Rejected ballots	Total vote	Electors on list
Mt. McIntyre Recreation Centre	1	13	101	32	0	146	277
Mt. McIntyre Recreation Centre	2	36	31	66	0	133	199
Takhini Elementary School	3	44	64	75	2	185	260
Takhini Elementary School	4	52	34	44	5	135	252
Takhini Elementary School	5	40	67	84	0	191	335
Selkirk Elementary School	AP	13	36	26	0	75	-
WCC	-	0	1	1	0	2	-
WGH	_	3	0	0	0	3	_
Totals	8	201	334	328	7	870	1,323

Majority for John Edzerza (ND) over

Vicki Durrant (YP), 133 Ed Schultz (L), 6

Percentage of electors who voted: 65.76 Number of electors who voted by proxy: 17



ELECTORAL DISTRICT OF MAYO-TATCHUN

RESULTS BY POLL

Candidates:

Eric Fairclough (L) Jean VanBibber (YP) Karen Gage (ND) Returning Officer: Joan Ewing

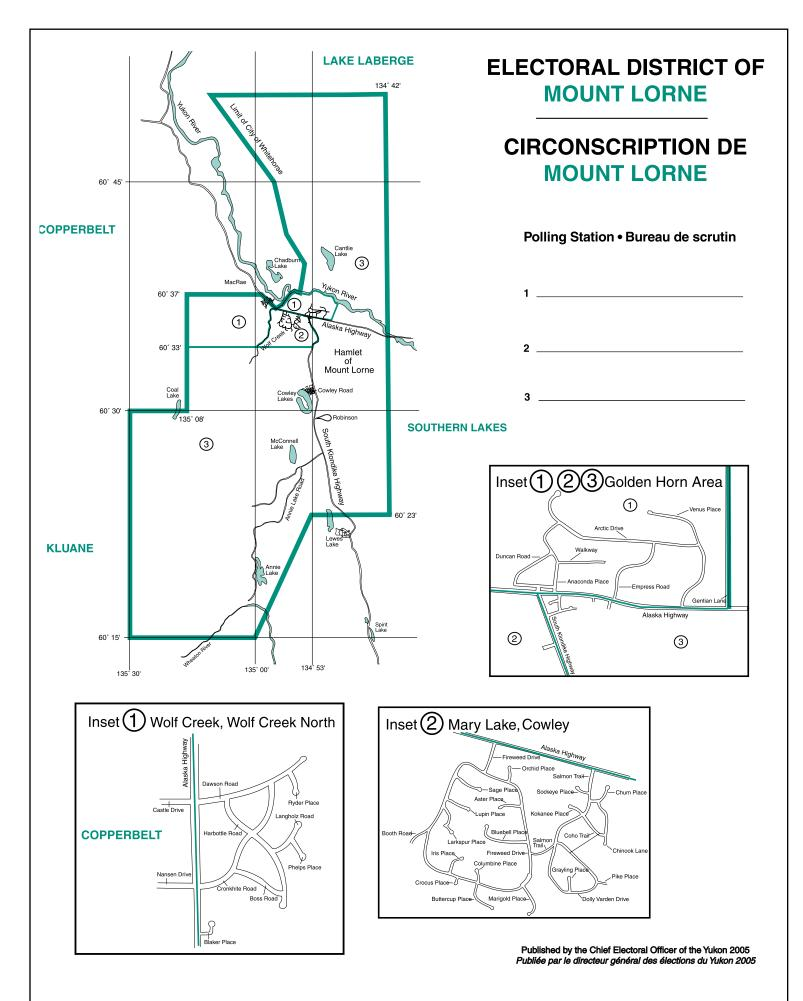
Date of Writ:September 8, 2006Nomination Day:September 18, 2006Polling Day:October 10, 2006Date of Return:October 16, 2006

Polling Stations	6	Candidates					
Locations	No.	Eric Fairclough (L)	Jean VanBibber (YP)	Karen Gage (ND)	Rejected ballots	Total vote	Electors on list
Carmacks	1	115	38	34	3	190	266
Pelly Crossing	2	76	53	24	0	153	224
Stewart Crossing	3	8	5	9	0	22	31
Mayo	4	75	47	21	3	146	260
Keno Hill (mail-in)	5	4	3	7	1	15	16
Carmacks	AP1	8	6	2	0	16	_
Pelly Crossing	AP2	6	1	0	0	7	-
Mayo	AP3	9	11	1	0	21	-
wcc	-	0	2	1	0	3	_
Totals	9	301	166	99	7	573	797

Majority for Eric Fairclough (L) over

Jean VanBibber (YP), 135 Karen Gage (ND), 202

Percentage of electors who voted: 71.89 Number of electors who voted by proxy: 3



ELECTORAL DISTRICT OF MOUNT LORNE

RESULTS BY POLL

Candidates:

Steve Cardiff (ND) Colleen Wirth (L) Valerie Boxall (YP) Returning Officer: Laura Peterson

Date of Writ:September 8, 2006Nomination Day:September 18, 2006Polling Day:October 10, 2006

Date of Return: October 16, 2006

Polling Stations			Candidates				
Locations	No.	Steve Cardiff (ND)	Colleen Wirth (L)	Valerie Boxall (YP)	Rejected ballots	Total vote	Electors on list
Golden Horn Elementary School	1	119	86	91	0	296	428
Golden Horn Elementary School	2	102	79	79	1	261	391
Golden Horn Elementary School	3	118	40	41	1	200	279
Golden Horn Firehall	AP	22	26	25	0	73	-
Totals	4	361	231	236	2	830	1,098

Majority for Steve Cardiff (ND) over

Colleen Wirth (L), 130 Valerie Boxall (YP), 125

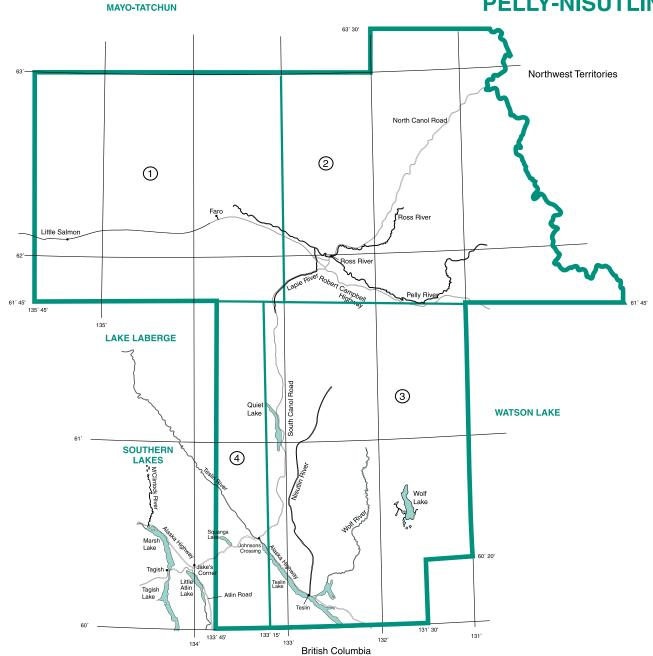
Percentage of electors who voted: 75.59 Number of electors who voted by proxy: 36

ELECTORAL DISTRICT OF

PELLY-NISUTLIN

CIRCONSCRIPTION DE

PELLY-NISUTLIN



Polling Station • Bureau de scrutin

1	_ 3	

ELECTORAL DISTRICT OF PELLY-NISUTLIN

RESULTS BY POLL

Candidates:

Gwen Wally (ND)

Elvis Aaron Presley (I)

Marian Horne (YP)

Hammond Dick (L)

Returning Officer: Phyllis Forbes

Date of Writ:

September 8, 2006

Nomination Day:

September 18, 2006

Polling Day:

October 10, 2006

Date of Return:

October 16, 2006

Polling Station	ıs	Candidates						
Locations	No.	Gwen Wally (ND)	Elvis Aaron Presley (I)	Marian Horne (YP)	Hammond Dick (L)	Rejected ballots	Total vote	Electors on list
Faro	1	17	16	80	41	1	155	246
Ross River	2	13	4	32	44	0	93	157
Teslin	3	95	8	100	29	2	234	311
Faro	AP1	10	5	12	23	1	51	_
Ross River	AP2	3	7	1	3	0	14	_
Teslin	AP3	8	0	16	5	0	29	_
Totals	6	146	40	241	145	4	576	714

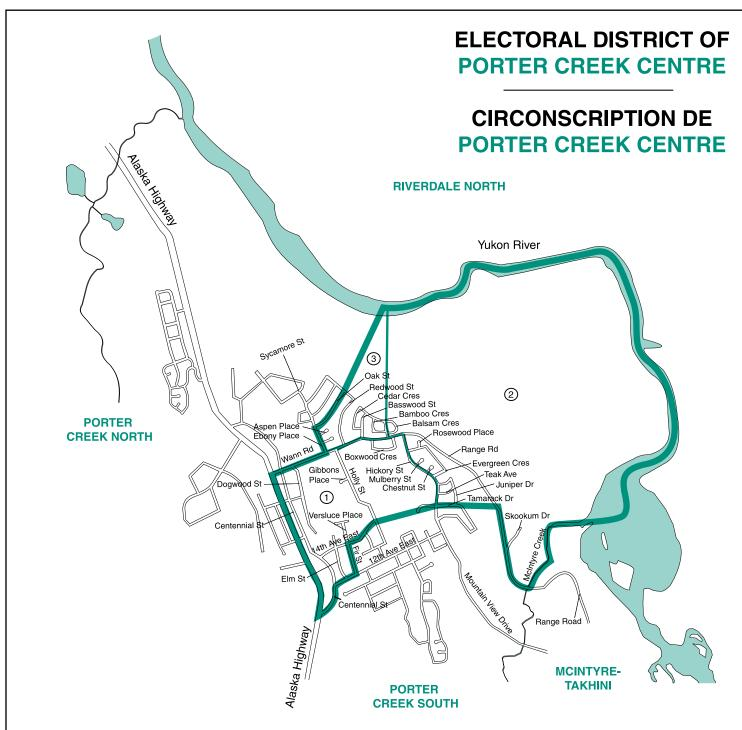
Majority for Marian Horne (YP) over

Gwen Wally (ND), 95

Elvis Aaron Presley (I), 201

Hammond Dick (L), 96

Percentage of electors who voted: 80.67 Number of electors who voted by proxy: 14



Polling Station • Bureau de scrutin

1			

3

² _____

RESULTS BY POLL

Candidates:

Archie Lang (YP)
David Laxton (L)
Kate White (ND)

Returning Officer: Joanne Green

Date of Writ:September 8, 2006Nomination Day:September 18, 2006Polling Day:October 10, 2006Date of Return:October 16, 2006

Polling Stations			Candidates				
Locations	No.	Archie Lang (YP)	David Laxton (L)	Kate White (ND)	Rejected ballots	Total vote	Electors on list
Holy Family Elementary School	1	103	46	37	0	186	279
Holy Family Elementary School	2	93	85	48	1	227	329
Holy Family Elementary School	3	107	57	58	2	224	347
Selkirk Elementary School	AP	41	36	16	0	93	_
Totals	4	344	224	159	3	730	955

Majority for Archie Lang (YP) over

David Laxton (L), 120 Kate White (ND), 185

Percentage of electors who voted: 76.44 Number of electors who voted by proxy: 23

ELECTORAL DISTRICT OF PORTER CREEK NORTH CIRCONSCRIPTION DE PORTER CREEK NORD North Klondike Highway Cousins Airfield Road LAKE LABERGE Forestview 60° 48**' RIVERDALE NORTH** Yukon River 3 Crag Rd 2 Minto Rd Kathleen Rd Dezadeash Rd↓ -Squanga Ave MacDonald Rd Kusawa Rd Azure Rd MacDonaiu III Klukshu Ave Rainbow Rd -Beech St Maple St **KLUANE PORTER** Oak St Cache Place Centennial Ş Bryde Place **CREEK CENTRE** Laberge Rd Chadburn Cres Bennett Rd amarack Drive 1 Birch St Lindeman Rd An Rd Alder St 15th Ave West Alder Place Lodgepole Lane **MCINTYRE-TAKHINI PORTER CREEK SOUTH** 135° 30'

ELECTORAL DISTRICT OF PORTER CREEK NORTH RESULTS BY POLL

Candidates:

Dave Hobbis (ND) Dale Cheeseman (L) Jim Kenyon (YP)

Returning Officer: Kathy O'Donovan

Date of Writ:

September 8, 2006

Nomination Day:

September 18, 2006

Polling Day:

October 10, 2006

Date of Return:

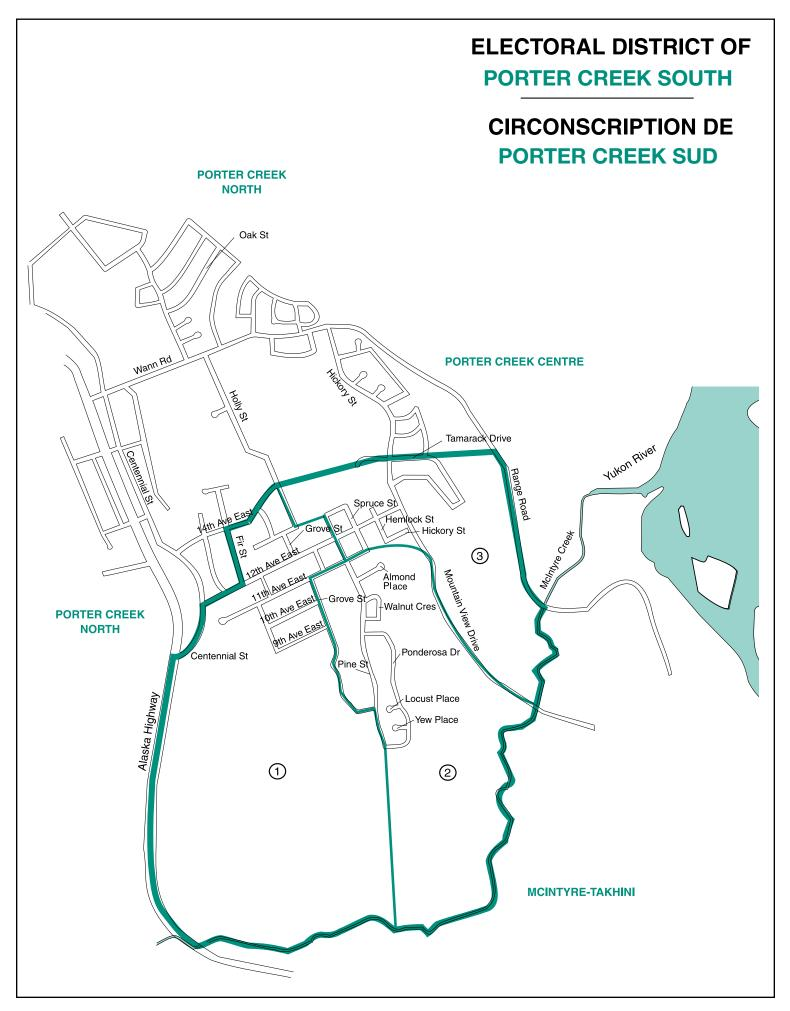
October 16, 2006

Polling Stations	3	Candidates					
Locations	No.	Dave Hobbis (ND)	Dale Cheeseman (L)	Jim Kenyon (YP)	Rejected ballots	Total vote	Electors on list
Our Lady of Victory Church	1	62	43	89	0	194	314
Our Lady of Victory Church	2	43	79	101	1	224	302
Our Lady of Victory Church	3	43	56	108	0	207	377
Selkirk Elementary School	AP	10	13	13	0	36	_
Totals	4	158	191	311	1	661	993

Majority for Jim Kenyon (YP) over

Dave Hobbis (ND), 153 Dale Cheeseman (L), 120

Percentage of electors who voted: 66.57 Number of electors who voted by proxy: 18



RESULTS BY POLL

Candidates: Returning Officer: Phyllis Fiendell

Date of Writ: September 8, 2006

Don Inverarity (L)
Dean Hassard (YP)

September 18, 2006

Samson Hartland (ND)

October 10, 2006

Judicial Recount:

Nomination Day:

Polling Day:

October 13, 2006

Date of Return: October 13, 2006

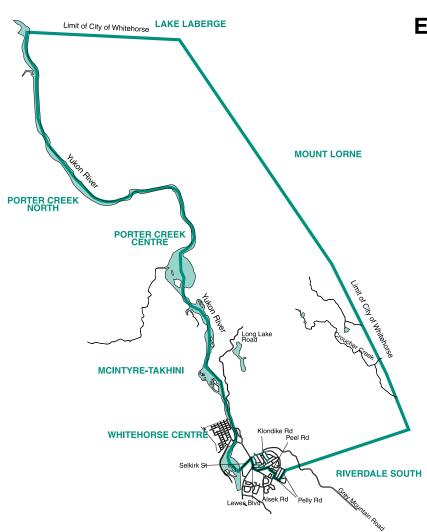
Polling Stations			Candidates				
Locations	No.	Don Inverarity (L)	Dean Hassard (YP)	Samson Hartland (ND)	Rejected ballots	Total vote	Electors on list
Jack Hulland Elementary School	1	81	113	40	1	235	343
Jack Hulland Elementary School	2	109	83	25	0	217	322
Jack Hulland Elementary School	3	82	73	28	0	183	278
Selkirk Elementary School	AP	32	29	3	0	64	_
WGH	_	0	0	1	0	1	_
Totals	5	304	298	97	1	700	943

Majority for Don Inverarity (L) over

Dean Hassard (YP), 6

Samson Hartland (ND), 207

Percentage of electors who voted: 74.23 Number of electors who voted by proxy: 11



ELECTORAL DISTRICT OF

RIVERDALE NORTH

CIRCONSCRIPTION DE RIVERDALE NORD

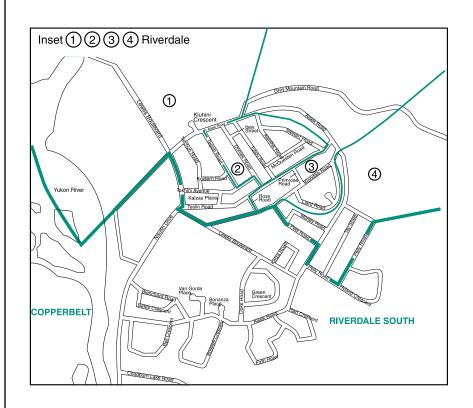
Polling Station • Bureau de scrutin

1 _____

2 _____

3 _____

4



RESULTS BY POLL

Candidates:

Lesley Cabott (L) Ted Staffen (YP)

James McCullough (ND)

Returning Officer: Sally Stitt

Date of Writ:September 8, 2006Nomination Day:September 18, 2006

Polling Day: October 10, 2006

Date of Return: October 16, 2006

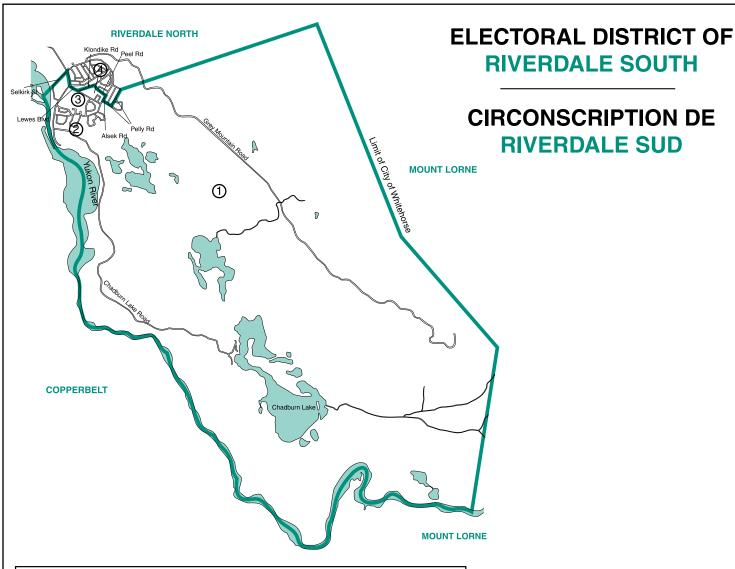
Polling Stations	6	Candidates					
Locations	No.	Lesley Cabott (L)	Ted Staffen (YP)	James McCullough (ND)	Rejected ballots	Total vote	Electors on list
Selkirk Elementary School	1	92	72	48	0	212	345
Selkirk Elementary School	2	65	79	37	0	181	277
Selkirk Elementary School	3	64	125	33	0	222	300
Selkirk Elementary School	4	97	104	38	0	239	353
Macaulay Lodge	_	9	4	3	0	16	21
Selkirk Elementary School	AP	46	45	13	0	104	_
Totals	6	373	429	172	0	974	1,296

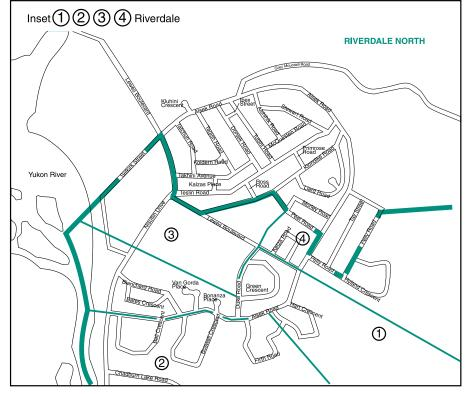
Majority for Ted Staffen (YP) over

Lesley Cabott (L), 56

James McCullough (ND), 257

Percentage of electors who voted: 75.15 Number of electors who voted by proxy: 45





Polling Station •	Bureau d	e scrutir
-------------------	----------	-----------

1 _____

2 _____

3 _____

4 _____

Candidates:

Phil Treusch (L) Glenn Hart (YP) Peter Lesniak (ND) Returning Officer: Joan Coxford

Date of Writ:September 8, 2006Nomination Day:September 18, 2006Polling Day:October 10, 2006Date of Return:October 16, 2006

Polling Stations		Candidates					
Locations	No.	Phil Treusch (L)	Glenn Hart (YP)	Peter Lesniak (ND)	Rejected ballots	Total vote	Electors on list
Vanier Catholic Secondary School	1	86	95	52	0	233	371
Vanier Catholic Secondary School	2	83	93	56	2	234	330
Vanier Catholic Secondary School	3	35	36	31	0	102	229
Vanier Catholic Secondary School	4	96	87	63	1	247	385
Selkirk Elementary School	AP	23	45	23	1	92	_
WCC	_	1	1	0	0	2	-
WGH	_	0	0	1	0	1	_
Totals	7	324	357	226	4	911	1,315

Majority for Glenn Hart (YP) over

Phil Treusch (L), 33 Peter Lesniak (ND), 131

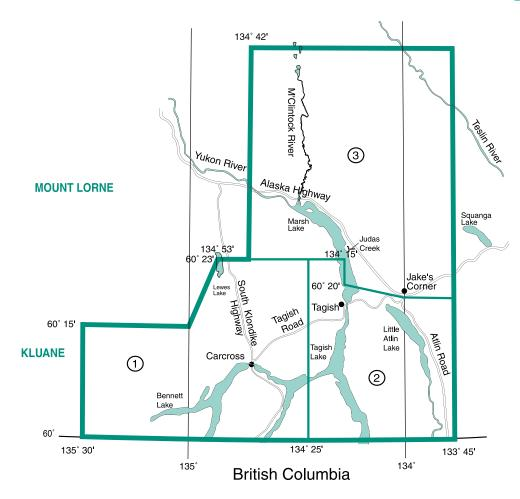
Percentage of electors who voted: 69.28 Number of electors who voted by proxy: 33

ELECTORAL DISTRICT OF

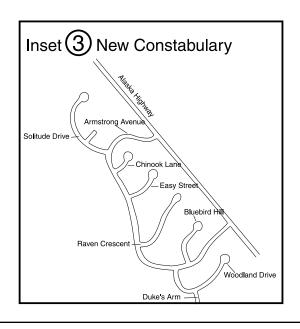
SOUTHERN LAKES

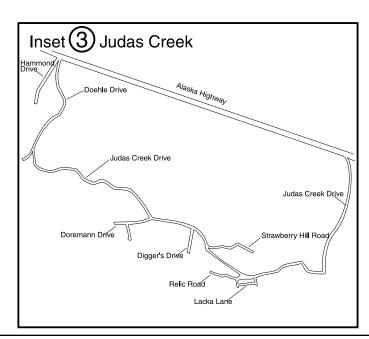
CIRCONSCRIPTION DE

LACS DU SUD



LAKE LABERGE





ELECTORAL DISTRICT OF SOUTHERN LAKES

RESULTS BY POLL

Candidates:

Patrick Rouble (YP) Kevin Barr (ND) Ethel Tizya (L) **Returning Officer:** Janet Constable Rushant

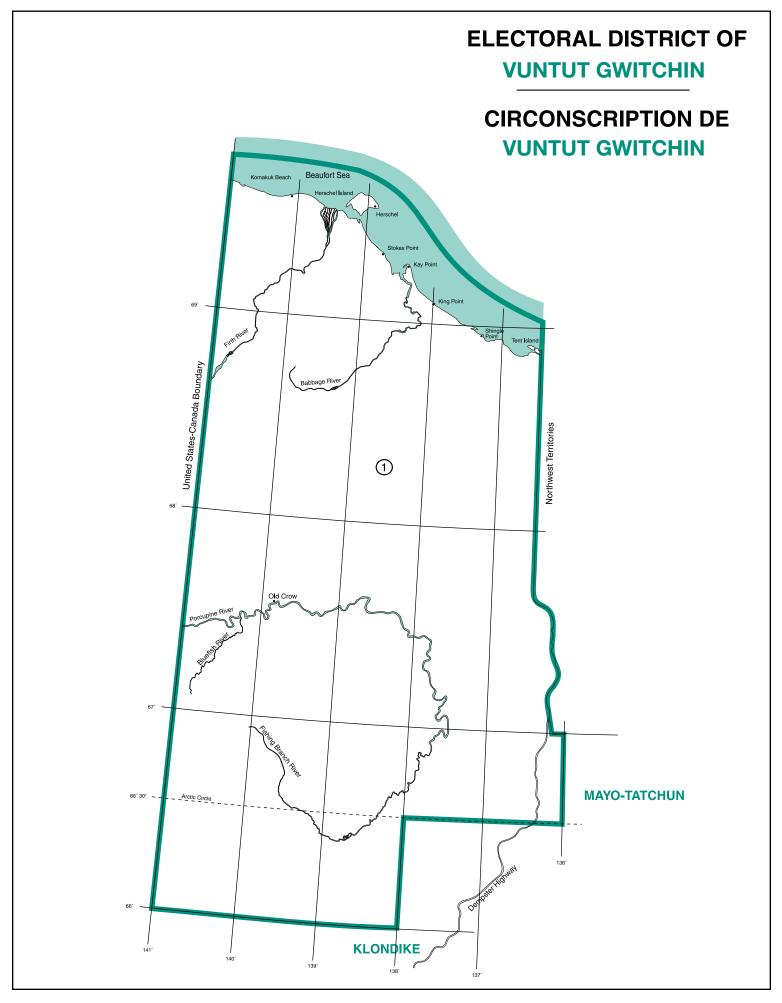
Date of Writ:September 8, 2006Nomination Day:September 18, 2006Polling Day:October 10, 2006Date of Return:October 16, 2006

Polling Station	s		Candidates	ı			
Locations	No.	Patrick Rouble (YP)	Kevin Barr (ND)	Ethel Tizya (L)	Rejected ballots	Total vote	Electors on list
Carcross	1	36	84	38	3	161	271
Tagish	2	43	29	31	0	103	150
Marsh Lake	3	131	100	56	0	287	428
Carcross	AP1	21	17	4	0	42	-
Marsh Lake	AP2	45	5	4	0	54	-
wcc	_	0	1	1	0	2	_
WGH	-	0	2	0	0	2	-
Totals	7	276	238	134	3	651	849

Majority for Patrick Rouble (YP) over

Kevin Barr (ND), 38 Ethel Tizya (L), 142

Percentage of electors who voted: 76.68 Number of electors who voted by proxy: 31



Candidates:

William Josie (YP)
Darius Elias (L)
Lorraine Peter (ND)

Returning Officer: Renée Charlie

Date of Writ:September 8, 2006Nomination Day:September 18, 2006Polling Day:October 10, 2006Date of Return:October 16, 2006

Polling Station	s	Candidates					
Locations	No.	William Josie (YP)	Darius Elias (L)	Lorraine Peter (ND)	Rejected ballots	Total vote	Electors on list
Old Crow	1	34	58	35	0	127	176
Old Crow	AP	3	6	4	0	13	-
wcc	_	1	0	0	0	1	-
WGH	_	0	0	1	0	1	-
Totals	4	38	64	40	0	142	176

Majority for Darius Elias (L) over

William Josie (YP), 26 Lorraine Peter (ND), 24

Percentage of electors who voted: 80.68 Number of electors who voted by proxy: 15

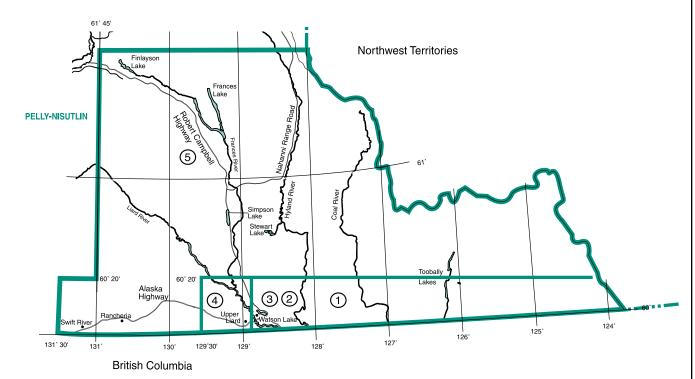
Polling Station • Bureau de scrutin

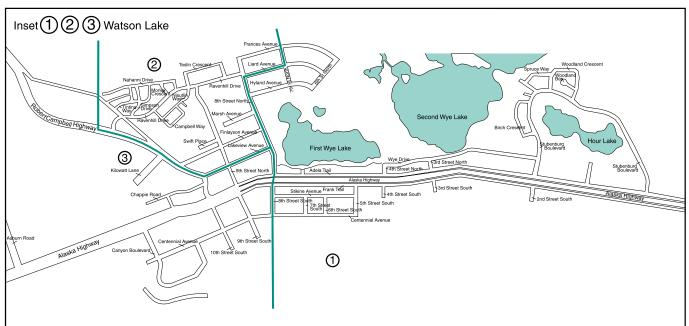
ELECTORAL DISTRICT OF

WATSON LAKE

CIRCONSCRIPTION DE

WATSON LAKE





Published by the Chief Electoral Officer of the Yukon 2005 Publiée par le directeur général des élections du Yukon 2005

ELECTORAL DISTRICT OF WATSON LAKE

RESULTS BY POLL

Candidates:

Rachael Lewis (ND)

Dale Robert Worsfold (I)

Dennis Fentie (YP)

Rick Harder (L)

Returning Officer: Laurel Cole

Date of Writ:September 8, 2006Nomination Day:September 18, 2006Polling Day:October 10, 2006Date of Return:October 16, 2006

Polling Station	S		Candi	dates				
Locations	No.	Rachael Lewis (ND)	Dale Robert Worsfold (I)	Dennis Fentie (YP)	Rick Harder (L)	Rejected ballots	Total vote	Electors on list
Watson Lake	1	9	6	104	38	2	159	289
Watson Lake	2	11	4	134	40	1	190	330
Watson Lake	3	13	11	79	48	1	152	296
Watson Lake	4	3	2	39	32	0	76	144
Watson Lake	AP	9	5	138	38	1	191	-
wcc	_	0	0	1	0	0	1	-
Totals	6	45	28	495	196	5	769	1,059

Majority for Dennis Fentie (YP) over

Rachael Lewis (ND), 450 Dale Robert Worsfold (I), 467 Rick Harder (L), 299

Percentage of electors who voted: 72.62 Number of electors who voted by proxy: 63

ELECTORAL DISTRICT OF

WHITEHORSE CENTRE

Polling Station • Bureau de scrutin

CIRCONSCRIPTION DE WHITEHORSE CENTRE

1 ______

2 _____

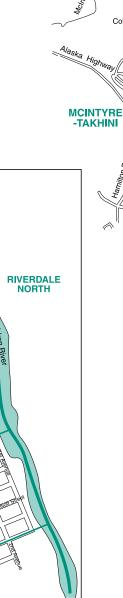
3 _____

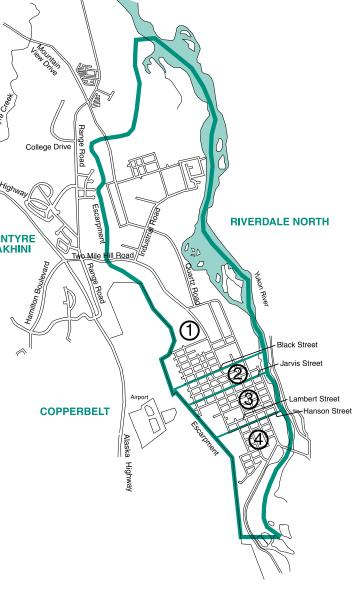
4

4

Inset 1234 Downtown

COPPERBELT





Published by the Chief Electoral Officer of the Yukon 2005 Publiée par le directeur général des élections du Yukon 2005

Candidates:

Todd Hardy (ND) Jerry Johnson (YP) Bernie Phillips (L) Returning Officer: Frances Landreth
Date of Writ: September 8, 2006
Nomination Day: September 18, 2006
Polling Day: October 10, 2006
Date of Return: October 16, 2006

Polling Stations	3	Candidates					
Locations	No.	Todd Hardy (ND)	Jerry Johnson (YP)	Bernie Phillips (L)	Rejected ballots	Total vote	Electors on list
Legion Hall	1	92	49	46	2	189	308
Legion Hall	2	98	38	45	1	182	271
Legion Hall	3	79	39	59	2	179	275
Legion Hall	4	64	57	50	2	173	313
Selkirk Elementary School	AP	23	7	9	1	40	-
WGH	_	1	0	2	0	3	-
Totals	6	357	190	211	8	766	1,167

Majority for Todd Hardy (ND) over

Jerry Johnson (YP), 167 Bernie Phillips (L), 146

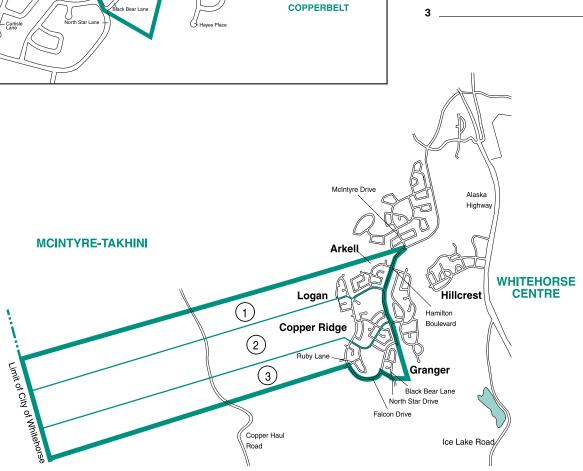
Percentage of electors who voted: 65.64 Number of electors who voted by proxy: 25

ELECTORAL DISTRICT OF

WHITEHORSE WEST

CIRCONSCRIPTION DE WHITEHORSE WEST

Polling Station • Bureau de scrutin



Inset 123 Arkell, Copper Ridge

WHITEHORSE WEST

Copper Ridge

Logan

Arkell

Granger

COPPERBELT

Published by the Chief Electoral Officer of the Yukon 2002 Publiée par le directeur général des élections du Yukon 2002

Candidates: Returning Officer: Ada Rienks

Elaine Taylor (YP)

Mike Walton (L)

Rhoda Merkel (ND)

Date of Writ:

Nomination Day:

September 8, 2006

September 18, 2006

Polling Day:

October 10, 2006

Date of Return: October 16, 2006

Polling Stations		Candidates					
Locations	No.	Elaine Taylor (YP)	Mike Walton (L)	Rhoda Merkel (ND)	Rejected ballots	Total vote	Electors on list
Elijah Smith Elementary School	1	141	91	23	1	256	399
Elijah Smith Elementary School	2	156	135	15	3	309	434
Elijah Smith Elementary School	3	177	122	33	1	333	464
Copper Ridge Place	_	10	4	1	1	16	22
Selkirk Elementary School	AP	27	19	3	0	49	_
Totals	5	511	371	75	6	963	1,319

Majority for Elaine Taylor (YP) over

Mike Walton (L), 140 Rhoda Merkel (ND), 436

Percentage of electors who voted: 73.01 Number of electors who voted by proxy: 19