

THE REPORT OF THE

CHIEF ELECTORAL OFFICER

OF YUKON

ON

THE 2011 GENERAL ELECTION

The Report of the

Chief Electoral Officer of Yukon

on the General Election held

October 11, 2011

Published by the Chief Electoral Officer of Yukon



December 8, 2011

Hon. David Laxton Speaker of the Legislative Assembly Yukon Legislative Assembly Whitehorse, Yukon

Dear Mr. Speaker:

I am pleased to submit the report on the results of the general election held October 11, 2011. The *Report of the Chief Electoral Officer of Yukon on the 2011 General Election* is prepared pursuant to section 315 of the *Elections Act.* It includes the number of ballots cast for each candidate for the polling divisions in every electoral district.

Sincerely,

an Wangh

Jo-Ann Waugh Chief Electoral Officer

Box • C.P. 2703, Whitehorse, Yukon Y1A 2C6 (867) 667-8683 1-866-668-8683 Fax • Télécopier (867) 393-6977

TABLE OF CONTENTS

	Page
Election Summary	1
Results by Political Affiliation	3
Recapitulation and Comparison	
2011/2006 General Elections	5
Results by Electoral District	
Electoral District of Copperbelt North	6
Electoral District of Copperbelt South	8
Electoral District of Klondike	10
Electoral District of Kluane	12
Electoral District of Lake Laberge	14
Electoral District of Mayo-Tatchun	16
Electoral District of Mount Lorne-Southern Lakes	18
Electoral District of Mountainview	20
Electoral District of Pelly-Nisutlin	22
Electoral District of Porter Creek Centre	24
Electoral District of Porter Creek North	26
Electoral District of Porter Creek South	28
Electoral District of Riverdale North	30
Electoral District of Riverdale South	32
Electoral District of Takhini-Kopper King	34
Electoral District of Vuntut Gwitchin	36
Electoral District of Watson Lake	38
Electoral District of Whitehorse Centre	40
Electoral District of Whitehorse West	42

Note: AP = Advance Poll MI= Mail-in polling division WCC = Whitehorse Correctional Centre WGH = Whitehorse General Hospital

ELECTION SUMMARY

A general election was announced on September 9, 2011 to take place on Tuesday, October 11, 2011. The *Elections Act* requires polling day to be on a Monday. There is, however, provision for polling day to be on the following Tuesday, if the immediately preceding Monday is a statutory holiday within the meaning of the *Interpretation Act*. Thanksgiving Day was Monday, October 10.

The chief electoral officer, Jo-Ann Waugh, issued the writs of election to the returning officers for the 19 electoral districts on September 9, 2011.

Following completion of enumeration there were 18,018 electors on the preliminary lists. At revision on September 27 and 28, 2,122 names were added to the lists. Special revision took place from September 29 through October 7 and 590 electors appeared in person at returning offices to be added to the lists. The official lists of electors for the general election contained 20,730 names.

Nomination day was Monday, September 19. Sixty-two candidates filed nomination papers. At the issue of the writs, there were six registered political parties. Two registered political parties endorsed candidates in 19 electoral districts; one party endorsed candidates in 18 electoral districts; and two parties each endorsed candidates in two electoral districts, the minimum required pursuant to the *Elections Act*. The registration of the United Citizens Party of Yukon was cancelled by the chief electoral officer on the same date for failure to endorse the minimum number of candidates.

There were two independent candidates at this election.

Advance polls took place on Sunday and Monday, October 2 and 3, at which time 2,827 electors voted.

Polling day was Tuesday, October 11 and 13,079 electors voted. This number included 667 electors, who were sworn in on polling day; 596 who voted by proxy; 377 who voted by special ballot; and, in one electoral district, 11 who voted by mail-in at this election. Official results were certified for 19 electoral districts on October 12.

The returning officer for the Electoral District of Copperbelt South applied for a judicial recount, which took place on October 15, 2011, conducted by a judge of the Supreme Court of Yukon. There was no change to the result for this electoral district. The returning officer declared the election on that date. In the remaining 18 electoral districts the returning officers declared the candidates with the greatest number of ballots elected on October 17.

As required by subsection 117(2) of the Act, 54 candidates received refunds of their nomination deposits.

The *Elections Act* requires advertising relating to an election to include the name and address of the sponsor. One media outlet received a warning letter concerning a contravention of this provision and further legal action was not necessary.

The chief electoral officer is reviewing complaints concerning the election and will be reporting to the members of the Legislative Assembly on the process of enumeration, and the use and types of voter identification, as well as conducting a general assessment of other election procedures.

RESULTS BY POLITICAL AFFILIATION

Political affiliation	Candidates nominated	Elected	Votes received	Percentage of valid votes ¹
Independent (IN) ²	2	0	79	0.50
Yukon Party (YP) ³	19	11	6,400	40.40
Yukon First Nations Party (YF)⁴	2	0	81	0.50
Yukon Green Party (YG)⁵	2	0	104	0.70
Yukon Liberal Party (YL) ⁶	19	2	4,008	25.30
Yukon New Democratic Party (ND	9) ⁷ 18	6	5,154	32.60
TOTALS	62	19	15,826	100.00

- Percentages rounded as required.
 IN = Independent
 YP = Yukon Party
 YF = Yukon First Nations Party
 YG = Yukon Green Party
 Y = Yukon Liberal Party

- ⁶ YL = Yukon Liberal Party
 ⁷ ND = Yukon New Democratic Party

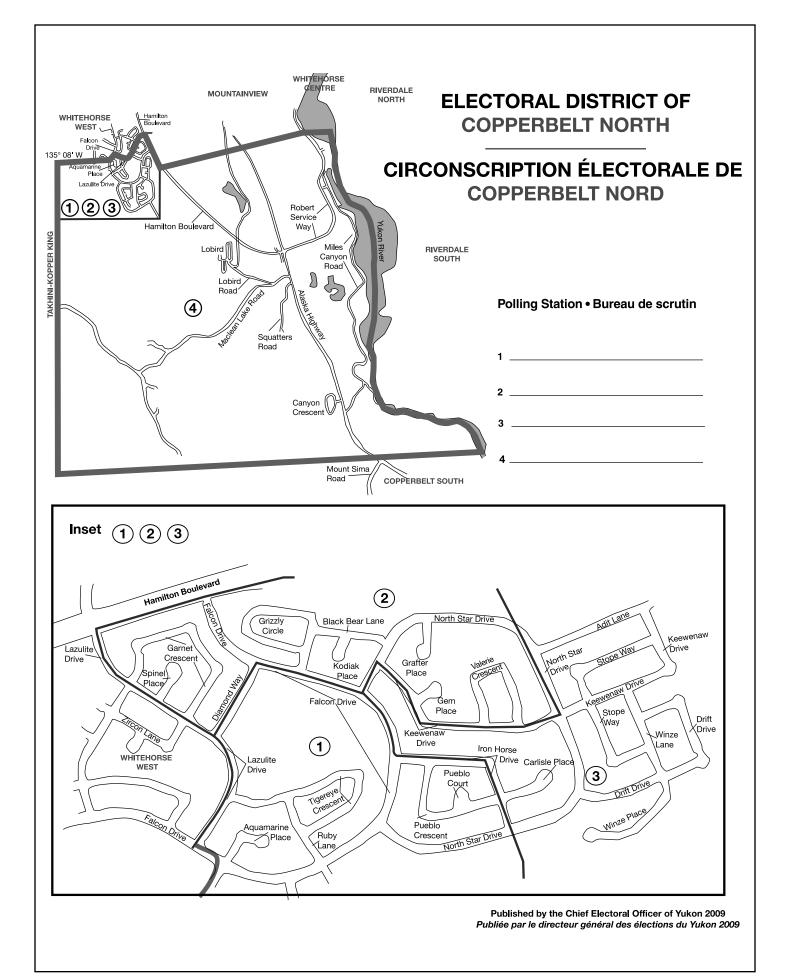
RECAPITULATION AND COMPARISON

2011/2006 General Elections

_	2011	2006
Number of electoral districts	19	18
Number of polling divisions ⁸	74	66
Number of candidates	62	58
Number of electors on preliminary lists of electors9	18,018	16,101
Number of electors added at revision	2,122	2,155
Number of electors removed at revision ¹⁰	33	23
Number of electors added on appeal	2	0
Number of electors added at special revision	590	448
Number of electors on the official lists of electors Percentage of electors added at revision Percentage of electors added at special revision	20,730 10.24 2.85	18,681 11.55 2.40
Number of electors who were sworn in Percentage of electors who were sworn in	667 4.19	n/a -
Number of electors who voted ¹¹ Percentage of electors who voted	15,906 74.34	13,611 72.90
Number of electors who voted at the advance polls Percentage of electors who voted at the advance polls	2,827 17.77	1,495 10.98
Number of electors who voted by mail-in Percentage of electors who voted by mail-in	11 0.07	14 0.10
Number of electors who voted by proxy Percentage of electors who voted by proxy	596 3.75	523 3.84
Number of electors who voted by special ballot Percentage of electors who voted by special ballot	378 2.38	275 2.02
Number of rejected ballots	80	66
Number of declined ballots	6	1
Number of judicial recounts	1	2

 ⁸ The number of polling divisions includes Macaulay Lodge and Copper Ridge Place.
 ⁹ Includes electors enumerated in hospital and correctional institutions.
 ¹⁰ Includes electors whose names have been transferred to another polling division or electoral district or whose names appear on another list of electors.

¹¹ Includes electors on the official list and electors sworn in on polling day.



ELECTORAL DISTRICT OF COPPERBELT NORTH

RESULTS BY POLL

Candidates:

Currie Dixon (YP) Skeeter Miller-Wright (ND) Arthur Mitchell (YL)

Returning Officer: Georgina Leslie Date of Writ: Nomination Day: September 19, 2011 Polling Day: Date of Return:

September 9, 2011 October 11, 2011 October 17, 2011

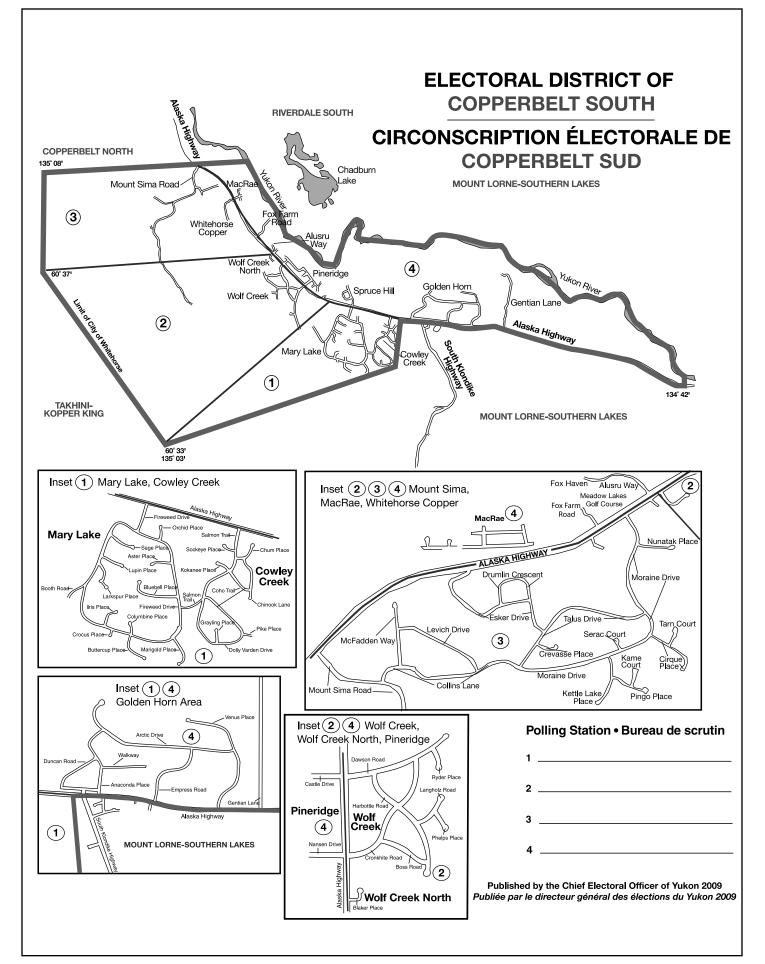
Polling Stations			Candidates				
Locations	No.	Currie Dixon (YP)	Skeeter Miller-Wright (ND)	Arthur Mitchell (YL)	Rejected Ballots	Total Vote	Electors on List
École Émilie-Tremblay	1	118	26	133	_	277	401
École Émilie-Tremblay	2	112	47	86	2	247	389
École Émilie-Tremblay	3	156	36	120	_	312	532
École Émilie-Tremblay	4	31	31	24	_	86	150
Copper Ridge Place	-	10	3	14	_	27	32
Selkirk Elementary School	AP	93	15	30	_	138	-
WGH	_	_	1	_	_	1	_
Totals	7	520	159	407	2	1,088	1,543*

Majority for Currie Dixon (YP) over:

Skeeter Miller-Wright (ND), 361 Arthur Mitchell (YL), 113

Percentage of electors who voted: 70.51 Number of electors who were sworn in: 39 Number of electors who voted by proxy: 40 Number of electors who voted by special ballot: 10

^{*} Includes the number of electors sworn in on polling day.



ELECTORAL DISTRICT OF COPPERBELT SOUTH

RESULTS BY POLL

Candidates:

Valerie Boxall (YP) Colleen Wirth (YL) Lois Moorcroft (ND) Returning Officer:Laura PetersonDate of Writ:September 9, 2011Nomination Day:September 19, 2011Polling Day:October 11, 2011Judicial Recount:October 15, 2011Date of Return:October 15, 2011

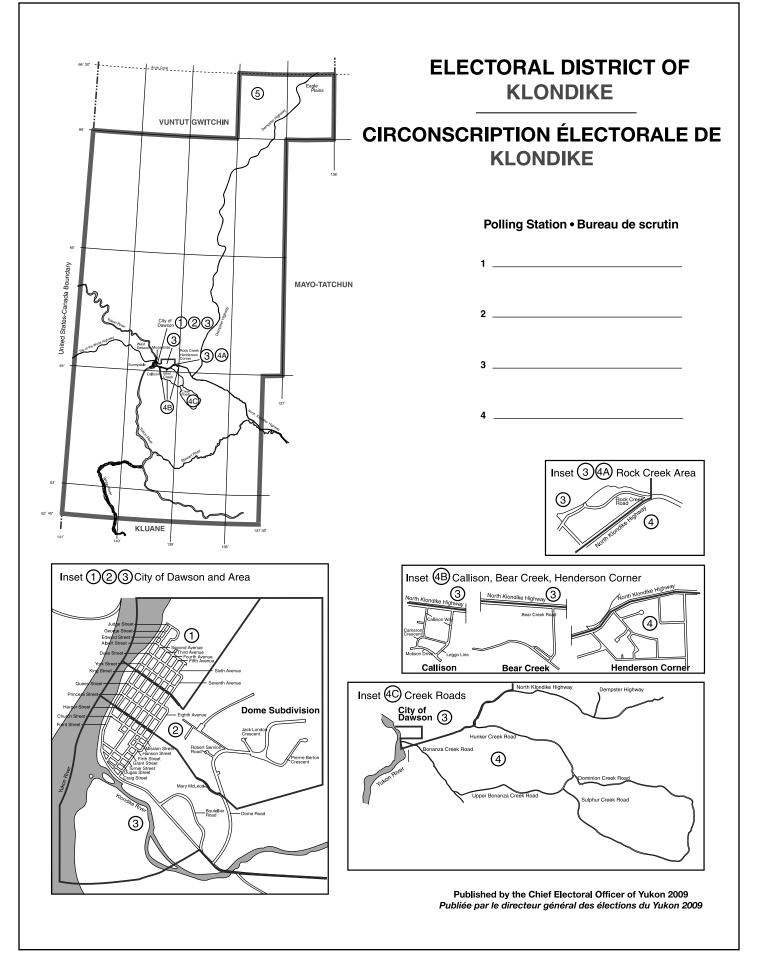
Polling Stations	Polling Stations		Candidate	es			
Locations	No.	Valerie Boxall (YP)	Colleen Wirth (YL)	Lois Moorcroft (ND)	Rejected Ballots	Total Vote	Electors on List
Golden Horn Elementary School	1	93	55	107	1	256	389
Golden Horn Elementary School	2	57	38	68	_	163	255
Golden Horn Elementary School	3	74	13	40	_	127	206
Golden Horn Elementary School	4	84	48	112	_	244	416
Golden Horn Elementary School	AP	86	30	70	_	186	_
Totals	5	394	184	397	1	976	1,283*

Majority for Lois Moorcroft (ND) over:

Valerie Boxall (YP), 3 Colleen Wirth (YL), 213

Percentage of electors who voted: 76.07 Number of electors who were sworn in: 17 Number of electors who voted by proxy: 52 Number of electors who voted by special ballot: 18

^{*} Includes the number of electors sworn in on polling day.



ELECTORAL DISTRICT OF KLONDIKE

RESULTS BY POLL

Candidates:

Sandy Silver (YL) Jorn Meier (ND) Steve Nordick (YP) Returning Officer:Bonnie BarberDate of Writ:September 9, 2011Nomination Day:September 19, 2011Polling Day:October 11, 2011Date of Return:October 17, 2011

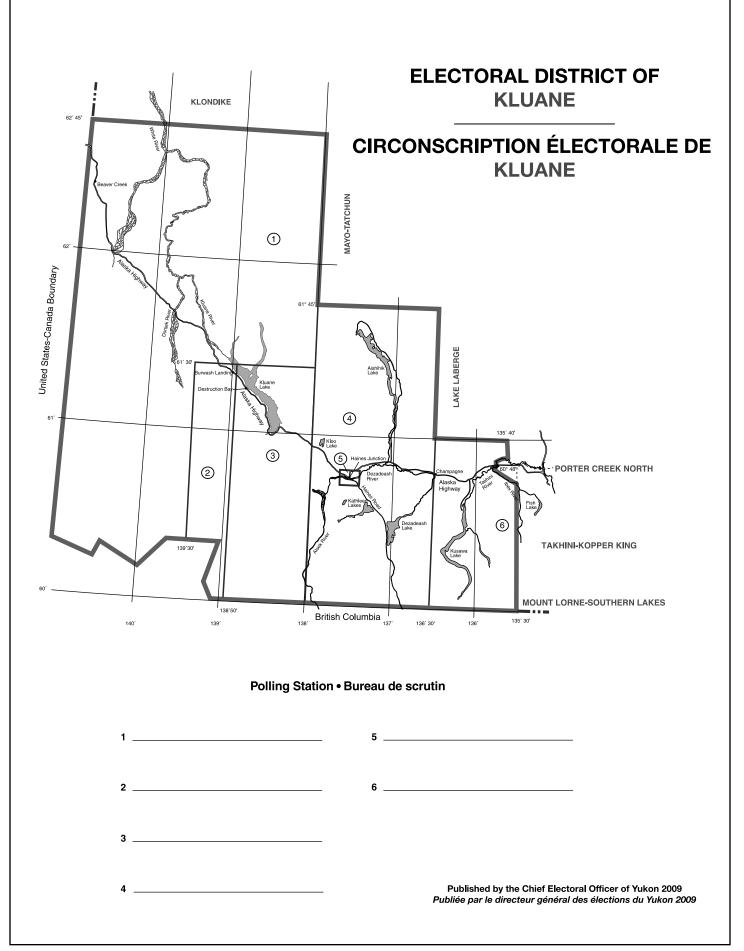
Polling Stations			Candidates					
Locations	No.	Sandy Silver (YL)	Jorn Meier (ND)	Steve Nordick (YP)	Rejected Ballots	Total Vote	Electors on List	
Dawson City	1	95	21	29	1	146	227	
Dawson City	2	95	15	62	1	173	244	
Dawson City	3	132	41	92	1	266	419	
Dawson City	4	111	51	116	1	279	376	
Dawson City	AP	97	19	105	_	221	_	
Totals	5	530	147	404	4	1,085	1,319*	

Majority for Sandy Silver (YL) over:

Jorn Meier (ND), 383 Steve Nordick (YP), 126

Percentage of electors who voted: 82.26 Number of electors who were sworn in: 53 Number of electors who voted by proxy: 114 Number of electors who voted by special ballot: 68

^{*} Includes the number of electors sworn in on polling day.



ELECTORAL DISTRICT OF KLUANE

RESULTS BY POLL

Candidates:

Eric Stinson (ND) Wade Istchenko (YP) Gerald Dickson (YF) Timothy Cant (YL) Returning Officer:Linda ThompsonDate of Writ:September 9, 2011Nomination Day:September 19, 2011Polling Day:October 11, 2011Date of Return:October 17, 2011

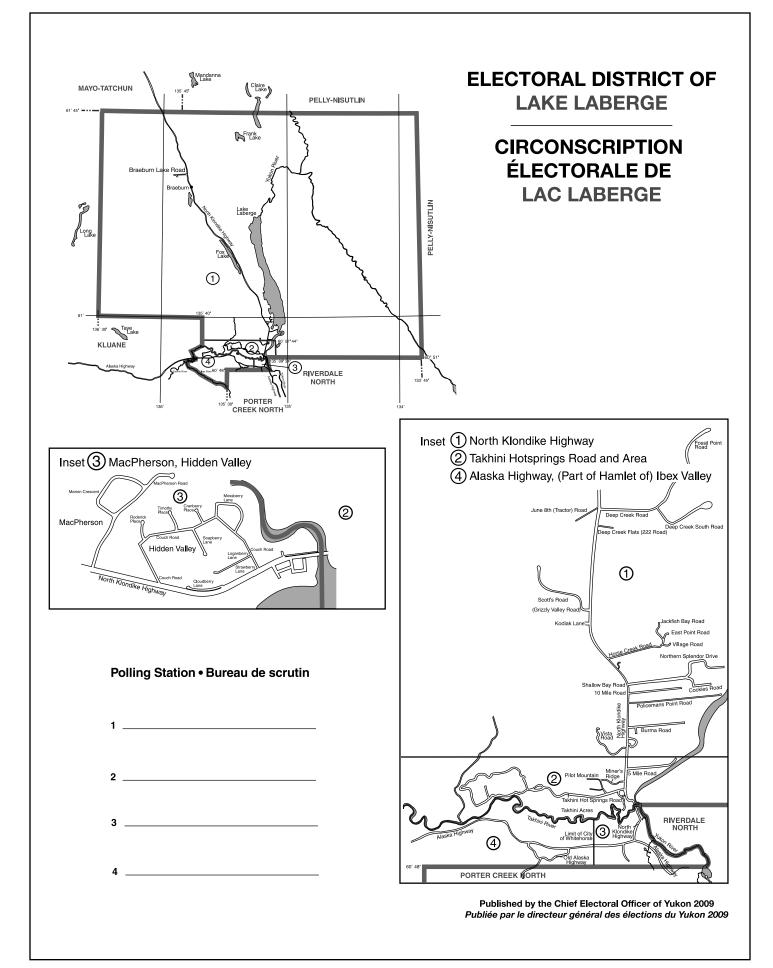
Polling Stations			Candid	lates				
Locations	No.	Eric Stinson (ND)	Wade Istchenko (YP)	Gerald Dickson (YF)	Timothy Cant (YL)	Rejected Ballots	Total Vote	Electors on List
Beaver Creek	1	22	17	7	12	_	58	75
Burwash Landing	2	5	11	12	21	_	49	71
Destruction Bay	3	10	28	0	3	_	41	49
Haines Junction	4	25	40	6	44	1	116	176
Haines Junction	5	83	65	4	64	_	216	338
Mendenhall	6	35	33	2	34	_	104	125
Haines Junction	AP	40	92	1	41	_	174	_
WGH		_	1				1	
Totals	8	220	287	32	219	1	759	888*

Majority for Wade Istchenko (YP) over: Eric Stinson (ND), 67

Gerald Dickson (YF), 255 Timothy Cant (YL), 68

Percentage of electors who voted: 85.47 Number of electors who were sworn in: 54 Number of electors who voted by proxy: 29 Number of electors who voted by special ballot: 24

^{*} Includes the number of electors sworn in on polling day.



ELECTORAL DISTRICT OF LAKE LABERGE

RESULTS BY POLL

Candidates:

Mike Simon (YL) Frank Turner (ND) Brad Cathers (YP) Returning Officer:Trish MacPhersonDate of Writ:September 9, 2011Nomination Day:September 19, 2011Polling Day:October 11, 2011Date of Return:October 17, 2011

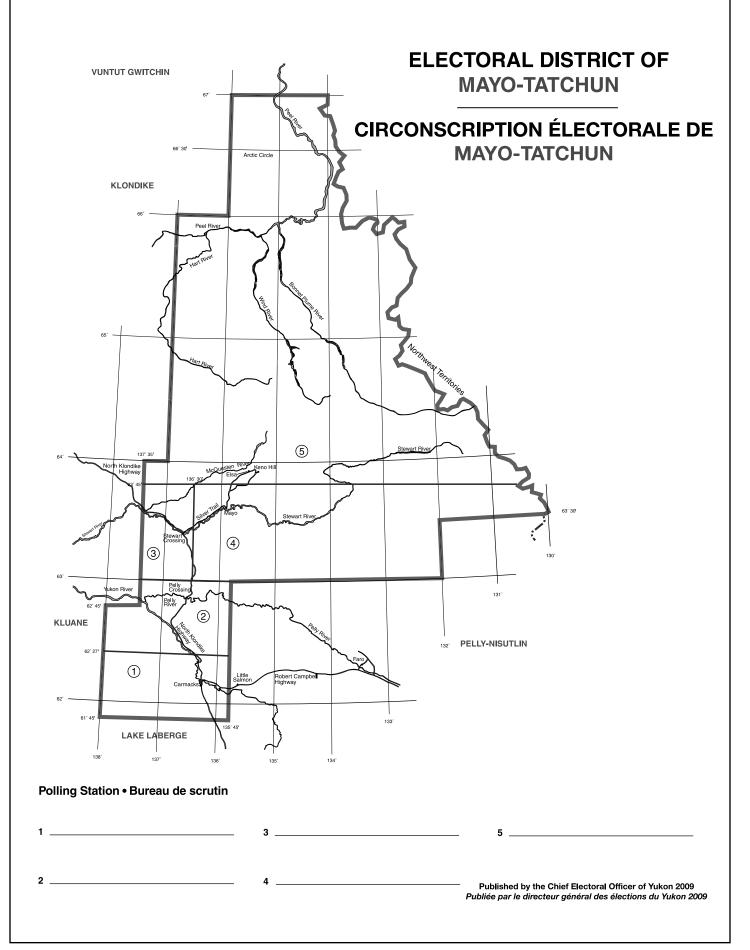
Polling Stations			Candidates				
Locations	No.	Mike Simon (YL)	Frank Turner (ND)	Brad Cathers (YP)	Rejected Ballots	Total Vote	Electors on List
Hidden Valley Elementary School	1	40	89	123	-	252	354
Hidden Valley Elementary School	2	47	94	152	4	297	405
Hidden Valley Elementary School	3	40	59	106	_	205	292
Hidden Valley Elementary School	4	19	52	60	2	133	196
Selkirk Elementary School	AP	13	36	87	1	137	_
Totals	5	159	330	528	7	1,024	1,272*

Majority for Brad Cathers (YP) over:

Mike Simon (YL), 369 Frank Turner (ND), 198

Percentage of electors who voted: 80.50 Number of electors who were sworn in: 25 Number of electors who voted by proxy: 37 Number of electors who voted by special ballot: 42

^{*} Includes the number of electors sworn in on polling day.



ELECTORAL DISTRICT OF MAYO-TATCHUN

RESULTS BY POLL

Candidates:

Eric Fairclough (YL) Jim Tredger (ND) Elaine Wyatt (YP) Returning Officer:Joan EwingDate of Writ:September 9, 2011Nomination Day:September 19, 2011Polling Day:October 11, 2011Date of Return:October 17, 2011

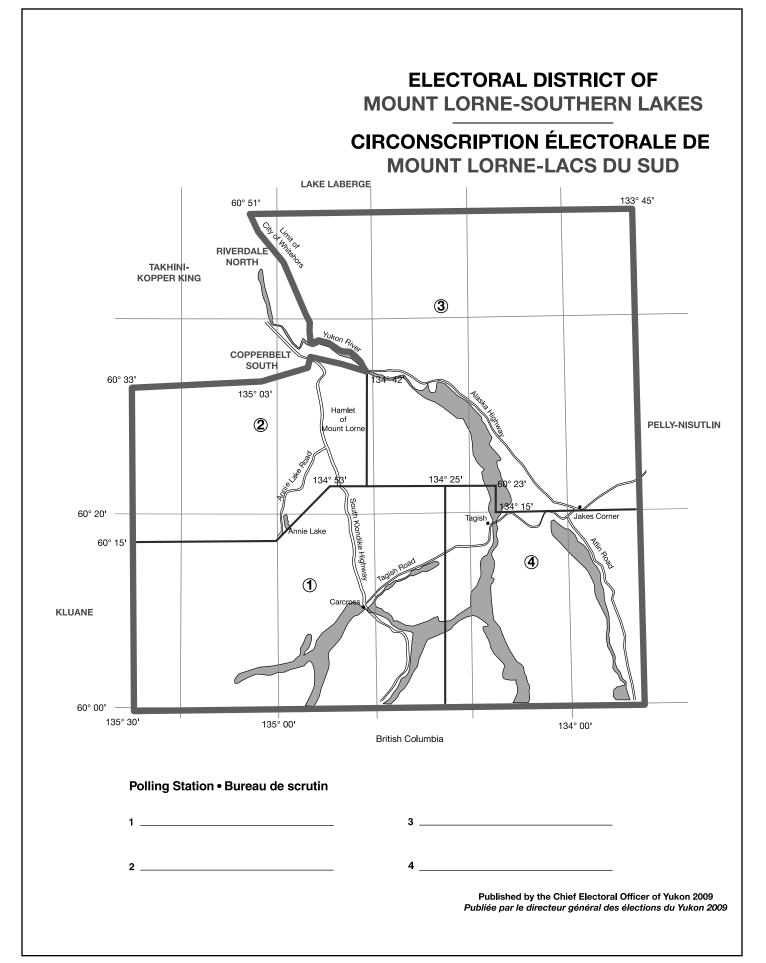
Polling Stations		C	Candidates				
Locations	No.	Eric Fairclough (YL)	Jim Tredger (ND)	Elaine Wyatt (YP)	Rejected Ballots	Total Vote	Electors on List
Carmacks	1	70	35	113	1	219	332
Pelly Crossing	2	42	118	8	1	169	226
Stewart Crossing	3	6	3	8	_	17	23
Мауо	4	42	79	41	_	162	306
Keno (M-I)	5	6	5	0	_	11	16
Carmacks	AP1	6	7	24	_	37	_
Pelly Crossing	AP2	0	17	1	_	18	_
Мауо	AP3	4	12	19	_	35	_
WCC	-	5	6	_	_	11	_
Totals	9	181	282	214	2	679	916*

Majority for Jim Tredger (ND) over:

Eric Fairclough (YL), 101 Elaine Wyatt (YP), 68

Percentage of electors who voted: 74.13 Number of electors who were sworn in: 13 Number of electors who voted by proxy: 4 Number of electors who voted by special ballot: 3

^{*} Includes the number of electors sworn in on polling day.



ELECTORAL DISTRICT OF MOUNT LORNE-SOUTHERN LAKES

RESULTS BY POLL

Candidates:

Ted Adel (YL) Deborah Fulmer (YP) Stanley James (YF) Kevin Barr (ND) Returning Officer:Janet Constable RushantDate of Writ:September 9, 2011Nomination Day:September 19, 2011Polling Day:October 11, 2011Date of Return:October 17, 2011

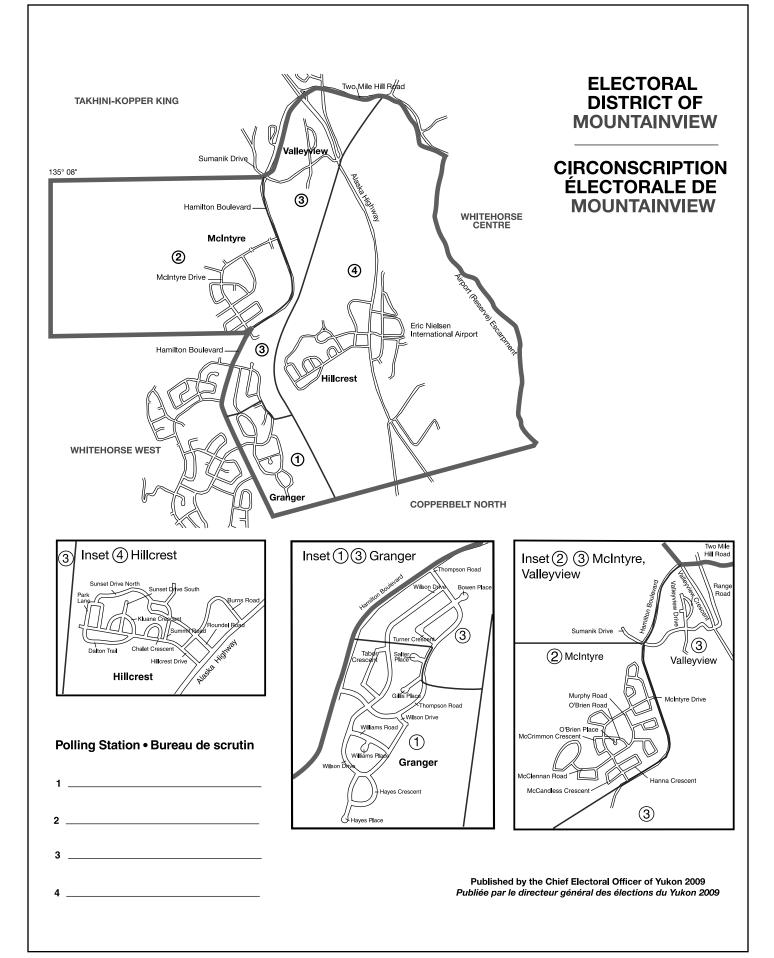
Polling Stations			Candi	dates				
Locations	No.	Ted Adel (YL)	Deborah Fulmer (YP)	Stanley James (YF)	Kevin Barr (ND)	Rejected Ballots	Total Vote	Electors on List
Carcross	1	15	54	31	92	1	193	294
Carcross Cutoff/ Mount Lorne	2	25	46	7	126	1	205	375
Marsh Lake Area	3	36	143	6	106	1	292	456
Tagish	4	19	42	3	63	-	127	198
Carcross	AP1	4	40	1	48	-	93	_
Carcross Cutoff	AP2	12	68	0	53	1	134	_
WGH	_	_	2	_	_	_	2	_
WCC	_	_		1	_		1	_
Totals	8	111	395	49	488	4	1,047	1,374*

Majority for Kevin Barr (ND) over:

Ted Adel (YL), 377 Deborah Fulmer (YP), 93 Stanley James (YF), 439

Percentage of electors who voted: 76.20 Number of electors who were sworn in: 51 Number of electors who voted by proxy: 38 Number of electors who voted by special ballot: 7

^{*} Includes the number of electors sworn in on polling day.



ELECTORAL DISTRICT OF MOUNTAINVIEW

RESULTS BY POLL

Candidates:

Dave Sloan (YL) Stephen Dunbar-Edge (ND) Darrell Pasloski (YP) Returning Officer:Sue GleasonDate of Writ:September 9, 2011Nomination Day:September 19, 2011Polling Day:October 11, 2011Date of Return:October 17, 2011

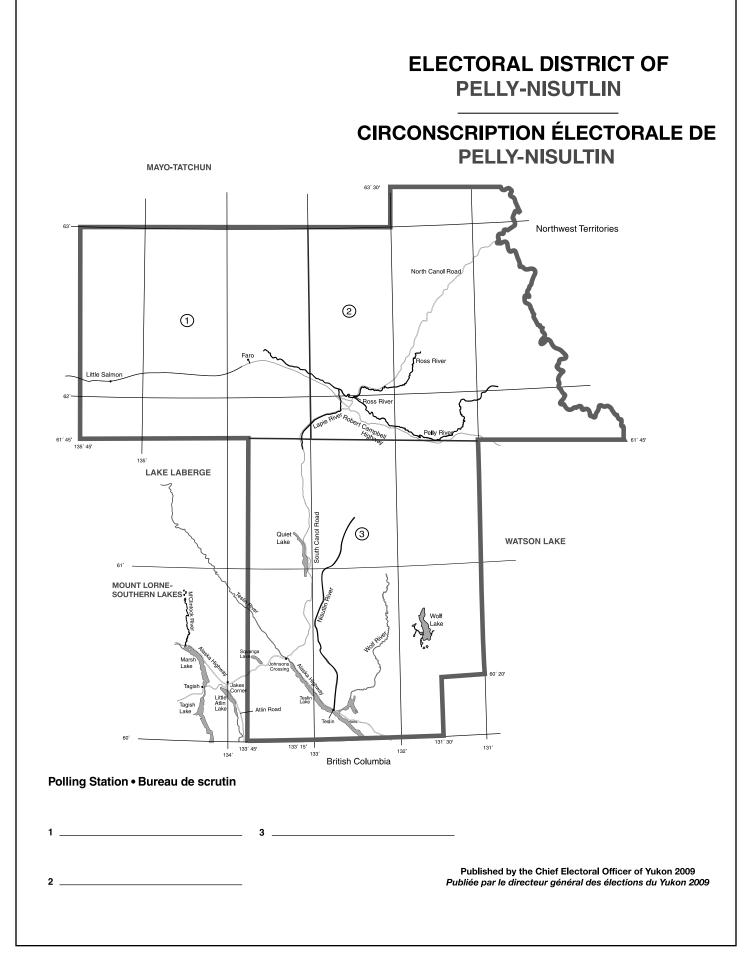
Polling Stations			Candidates				
Locations	No.	Dave Sloan (YL)	Stephen Dunbar-Edge (ND)	Darrell Pasloski (YP)	Rejected Ballots	Total Vote	Electors on List
Elijah Smith Elementary School	1	67	46	148	3	264	359
Elijah Smith Elementary School	2	11	58	53	1	123	260
Elijah Smith Elementary School	3	57	91	80	2	230	356
Elijah Smith Elementary School	4	45	123	69	_	237	371
Selkirk Elementary School	AP	33	57	127	3	220	_
WGH	_	1	_	2	_	3	_
WCC	_	2	1	1		4	
Totals	7	216	376	480	9	1,081	1,382*

Majority for Darrell Pasloski (YP) over: Dave Sloan (YL), 264

Dave Sloan (YL), 264 Stephen Dunbar-Edge (ND), 104

Percentage of electors who voted: 78.22 Number of electors who were sworn in: 36 Number of electors who voted by proxy: 36 Number of electors who voted by special ballot: 22

^{*} Includes the number of electors sworn in on polling day.



ELECTORAL DISTRICT OF PELLY-NISUTLIN

RESULTS BY POLL

Candidates:

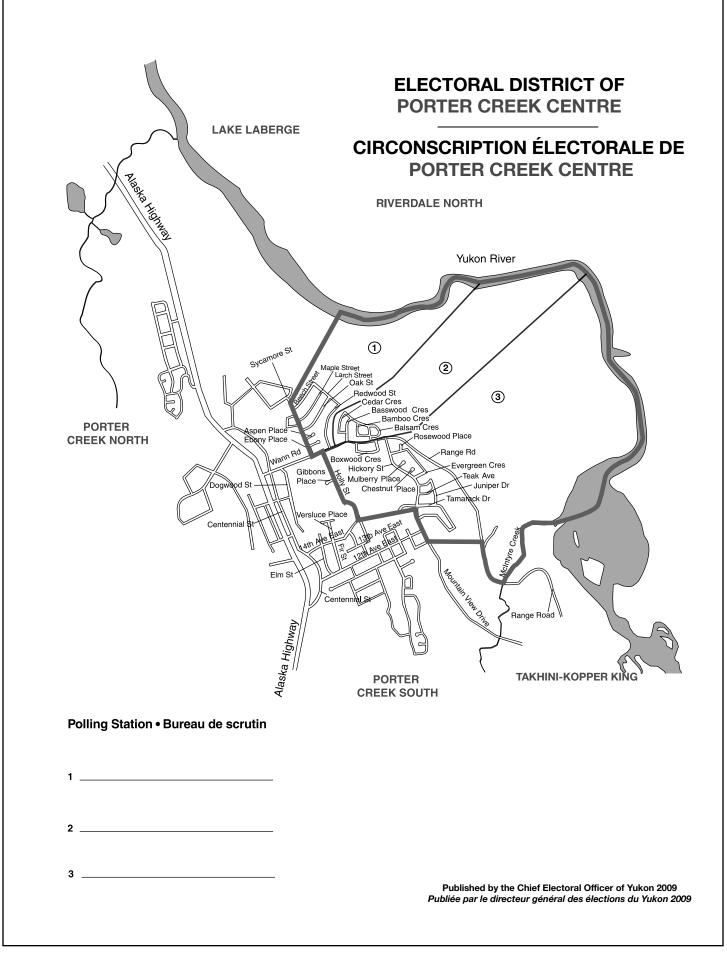
Elvis Presley (IN) Carol Geddes (ND) Carl Sidney (YL) Stacey Hassard (YP) Returning Officer:Jay DobsonDate of Writ:September 9, 2011Nomination Day:September 19, 2011Polling Day:October 11, 2011Date of Return:October 17, 2011

Polling Stations			Candi	dates				
Locations	No.	Elvis Presley (IN)	Carol Geddes (ND)	Carl Sidney (YL)	Stacey Hassard (YP)	Rejected Ballots	Total Vote	Electors on List
Faro	1	10	25	22	61	-	118	235
Ross River	2	11	47	19	26	_	103	145
Teslin	3	1	69	26	115	_	211	295
Faro	AP1	1	11	3	29	_	44	_
Ross River	AP2	8	5	0	2	_	15	_
Teslin	AP3	0	20	3	42	_	65	_
WCC	_		1				1	
Totals	7	31	178	73	275	-	557	748*

Majority for Stacey Hassard (YP) over: Elvis Presley (IN), 244 Carol Geddes (ND), 97 Carl Sidney (YL), 202

Percentage of electors who voted: 74.46 Number of electors who were sworn in: 73 Number of electors who voted by proxy: 14 Number of electors who voted by special ballot: 9

^{*} Includes the number of electors sworn in on polling day.



ELECTORAL DISTRICT OF PORTER CREEK CENTRE

RESULTS BY POLL

Candidates:

David Laxton (YP) Kerry Huff (YL) Jean-François Des Lauriers (ND) Returning Officer:Joanne GreenDate of Writ:September 9, 2011Nomination Day:September 19, 2011Polling Day:October 11, 2011Date of Return:October 17, 2011

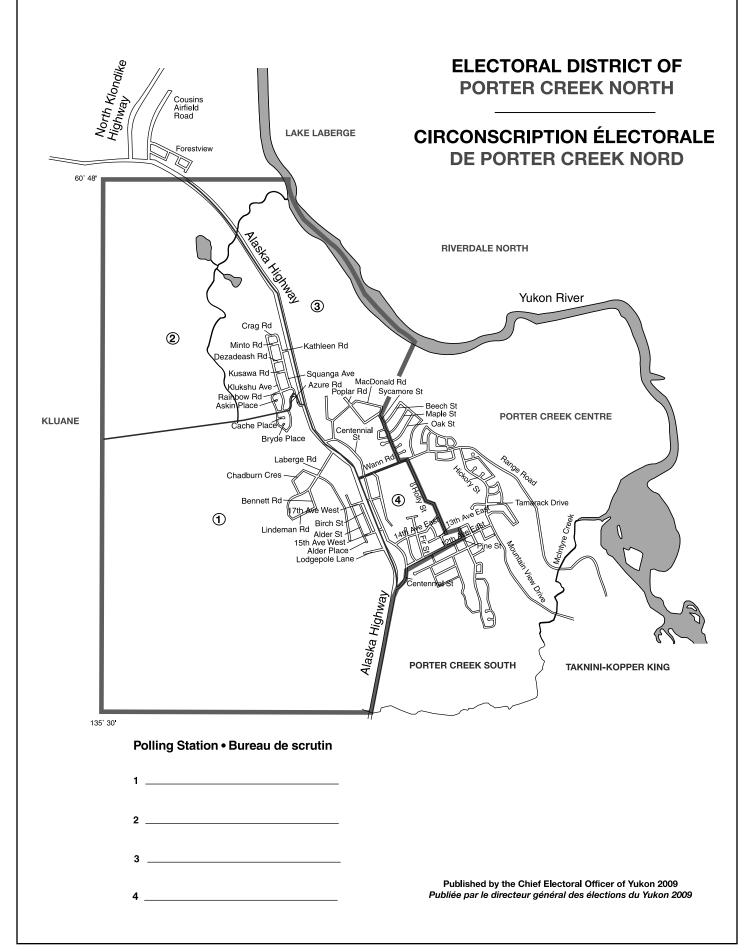
Polling Stations			Candida				
Locations	No.	David Laxton (YP)	Kerry Huff (YL)	Jean-François Des Lauriers (ND)	Rejected Ballots	Total Vote	Electors on List
Holy Family Elementary School	1	108	35	50	_	193	310
Holy Family Elementary School	2	49	54	65	2	170	227
Holy Family Elementary School	3	97	135	90	5	327	505
Selkirk Elementary School	AP	44	20	24	2	90	_
WCC	_	_	1	1	_	2	_
Totals	5	298	245	230	9	782	1,055*

Majority for David Laxton (YP) over:

Kerry Huff (YL), 53 Jean-François Des Lauriers (ND), 68

Percentage of electors who voted: 74.12 Number of electors who were sworn in: 13 Number of electors who voted by proxy: 32 Number of electors who voted by special ballot: 26

^{*} Includes the number of electors sworn in on polling day.



ELECTORAL DISTRICT OF PORTER CREEK NORTH

RESULTS BY POLL

Candidates:

Doug Graham (YP) Dawn Beauchemin (YL) Mike Ivens (YG) Mike Tribes (ND) Returning Officer:Kathy O'DonovanDate of Writ:September 9, 2011Nomination Day:September 19, 2011Polling Day:October 11, 2011Date of Return:October 17, 2011

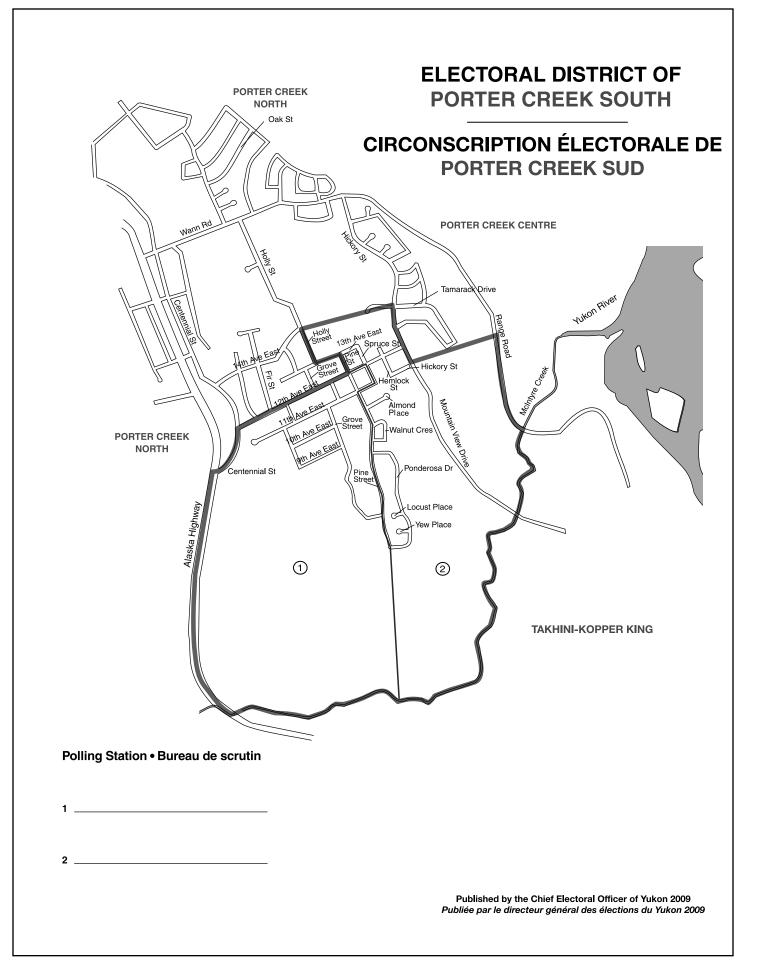
Polling Stations		Candidates						
Locations	No.	Doug Graham (YP)	Dawn Beauchemin (YL)	Mike Ivens (YG)	Mike Tribes (ND)	Rejected Ballots	Total Vote	Electors on List
Our Lady of Victory Church	1	77	15	12	39	2	145	259
Our Lady of Victory Church	2	88	23	30	57	3	201	327
Our Lady of Victory Church	3	60	16	15	83	_	174	358
Our Lady of Victory Church	4	117	21	10	55	2	205	321
Selkirk Elementary School	AP	58	7	1	19	_	85	_
WCC	_	_	_	1	_	_	1	_
Totals	6	400	82	69	253	7	811	1,289*

Majority for Doug Graham (YP) over:

Dawn Beauchemin (YL), 318 Mike Ivens (YG), 331 Mike Tribes (ND), 147

Percentage of electors who voted: 62.92 Number of electors who were sworn in: 24 Number of electors who voted by proxy: 20 Number of electors who voted by special ballot: 10

^{*} Includes the number of electors sworn in on polling day.



ELECTORAL DISTRICT OF PORTER CREEK SOUTH

RESULTS BY POLL

Candidates:

John Carney (ND) Mike Nixon (YP) Don Inverarity (YL) Returning Officer:Phyllis FiendellDate of Writ:September 9, 2011Nomination Day:September 19, 2011Polling Day:October 11, 2011Date of Return:October 17, 2011

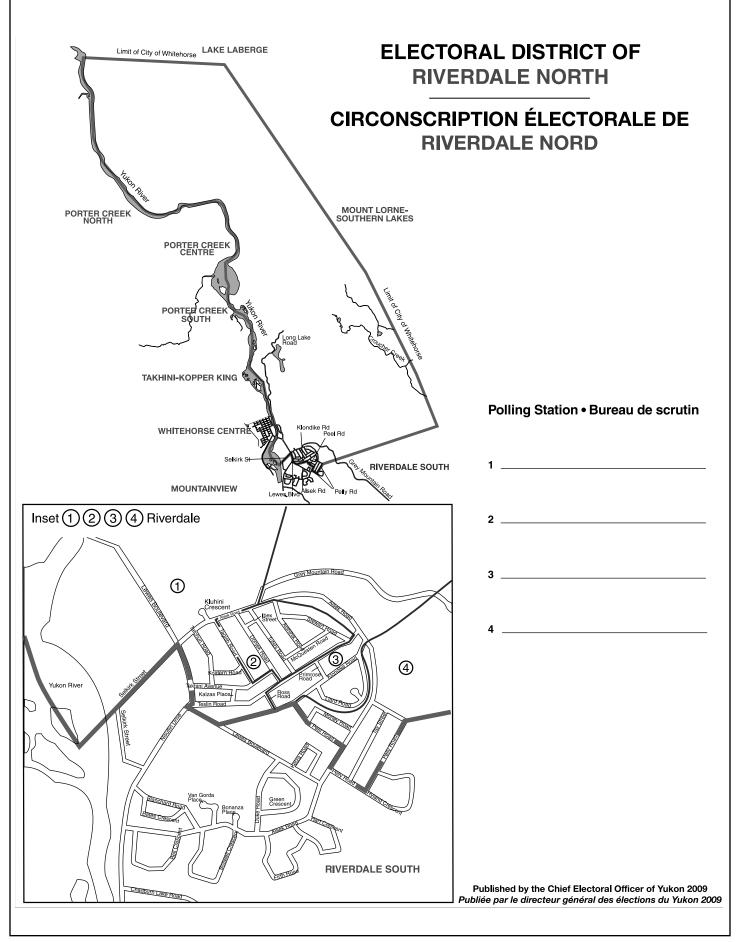
Polling Stations		Candidates					
Locations	No.	John Carney (ND)	Mike Nixon (YP)	Don Inverarity (YL)	Rejected Ballots	Total Vote	Electors on List
Jack Hulland Elementary School	1	44	94	107	1	246	386
Jack Hulland Elementary School	2	44	115	101	2	262	412
Selkirk Elementary School	AP	11	48	35	_	94	_
Totals	3	99	257	243	3	602	810*

Majority for Mike Nixon (YP) over:

John Carney (ND), 158 Don Inverarity (YL), 14

Percentage of electors who voted: 74.32 Number of electors who were sworn in: 12 Number of electors who voted by proxy: 31 Number of electors who voted by special ballot: 8

^{*} Includes the number of electors sworn in on polling day.



ELECTORAL DISTRICT OF RIVERDALE NORTH

RESULTS BY POLL

Candidates:

Scott Kent (YP) Christie Richardson (YL) Peter Lesniak (ND) Kristina Calhoun (YG) Returning Officer:Sally StittDate of Writ:September 9, 2011Nomination Day:September 19, 2011Polling Day:October 11, 2011Date of Return:October 17, 2011

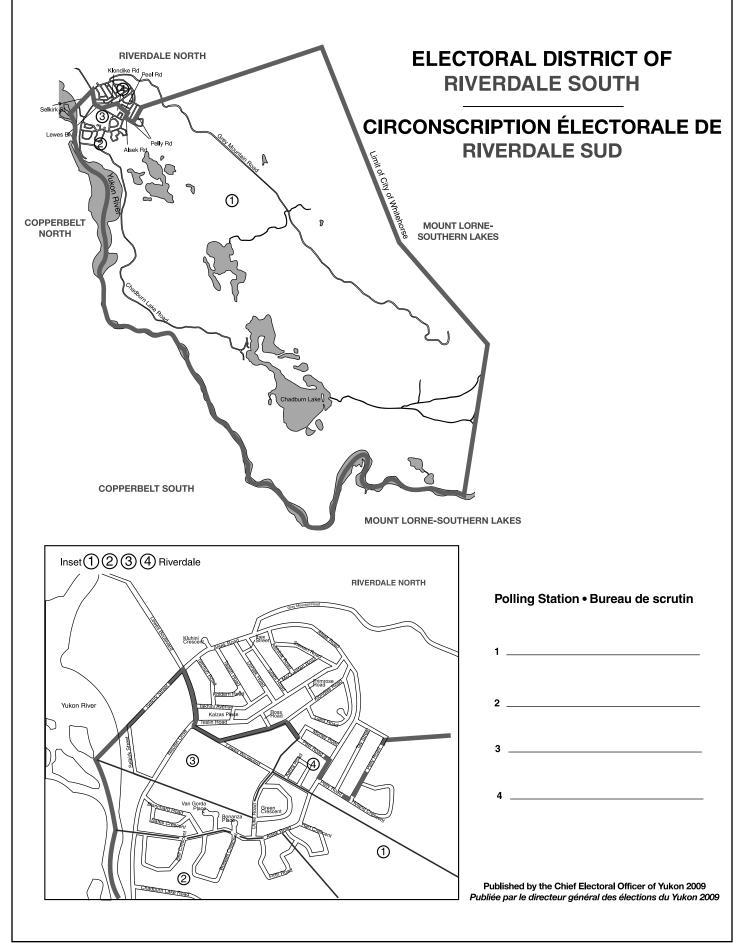
Polling Stations			Candio					
Locations	No.	Scott Kent (YP)	Christie Richardson (YL)	Peter Lesniak (ND)	Kristina Calhoun (YG)	Rejected Ballots	Total Vote	Electors on List
Selkirk Elementary School	1	66	75	67	5	Ι	213	364
Selkirk Elementary School	2	43	61	50	11	_	165	255
Selkirk Elementary School	3	76	36	38	7	_	157	304
Selkirk Elementary School	4	86	55	64	5	_	210	340
Macaulay Lodge	_	4	9	7	2	_	22	26
Selkirk Elementary School	AP	90	52	66	5	_	213	_
WGH	_	1	1	3	_	_	5	_
WCC	_	—	_	1	_	_	1	
Totals	8	366	289	296	35	_	986	1,313*

Majority for Scott Kent (YP) over:

Christie Richardson (YL), 77 Peter Lesniak (ND), 70 Kristina Calhoun (YG), 331

Percentage of electors who voted: 75.10 Number of electors who were sworn in: 24 Number of electors who voted by proxy: 35 Number of electors who voted by special ballot: 22

* Includes the number of electors sworn in on polling day.



ELECTORAL DISTRICT OF RIVERDALE SOUTH

RESULTS BY POLL

Candidates:

Dan Curtis (YL) Glenn Hart (YP) Jan Stick (ND) Returning Officer:Joan CoxfordDate of Writ:September 9, 2011Nomination Day:September 19, 2011Polling Day:October 11, 2011Date of Return:October 17, 2011

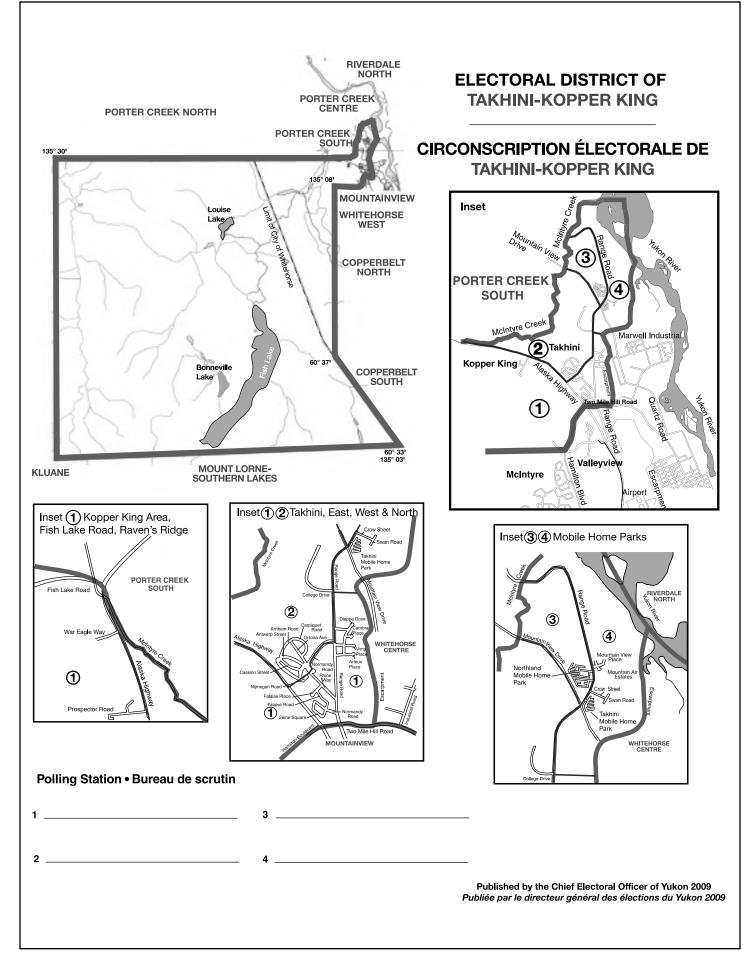
Polling Stations			Candidates				
Locations	No.	Dan Curtis (YL)	Glenn Hart (YP)	Jan Stick (ND)	Rejected Ballots	Total Vote	Electors on List
Vanier Catholic Secondary School	1	59	74	81	1	215	374
Vanier Catholic Secondary School	2	52	79	78	4	213	330
Vanier Catholic Secondary School	3	51	39	59	_	149	325
Vanier Catholic Secondary School	4	71	57	79	2	209	330
Selkirk Elementary School	AP	40	64	81	2	187	_
WGH	_	_	_	1	_	1	_
WCC	_	1	1	1	_	3	_
Totals	7	274	314	380	9	977	1,387*

Majority for Jan Stick (ND) over:

Dan Curtis (YL), 106 Glenn Hart (YP), 66

Percentage of electors who voted: 70.44 Number of electors who were sworn in: 28 Number of electors who voted by proxy: 32 Number of electors who voted by special ballot: 17

^{*} Includes the number of electors sworn in on polling day.



ELECTORAL DISTRICT OF TAKHINI-KOPPER KING

RESULTS BY POLL

Candidates:

Cherish Clarke (YL) Kate White (ND) Samson Hartland (YP) Returning Officer:Linda HiltonDate of Writ:September 9, 2011Nomination Day:September 19, 2011Polling Day:October 11, 2011Date of Return:October 17, 2011

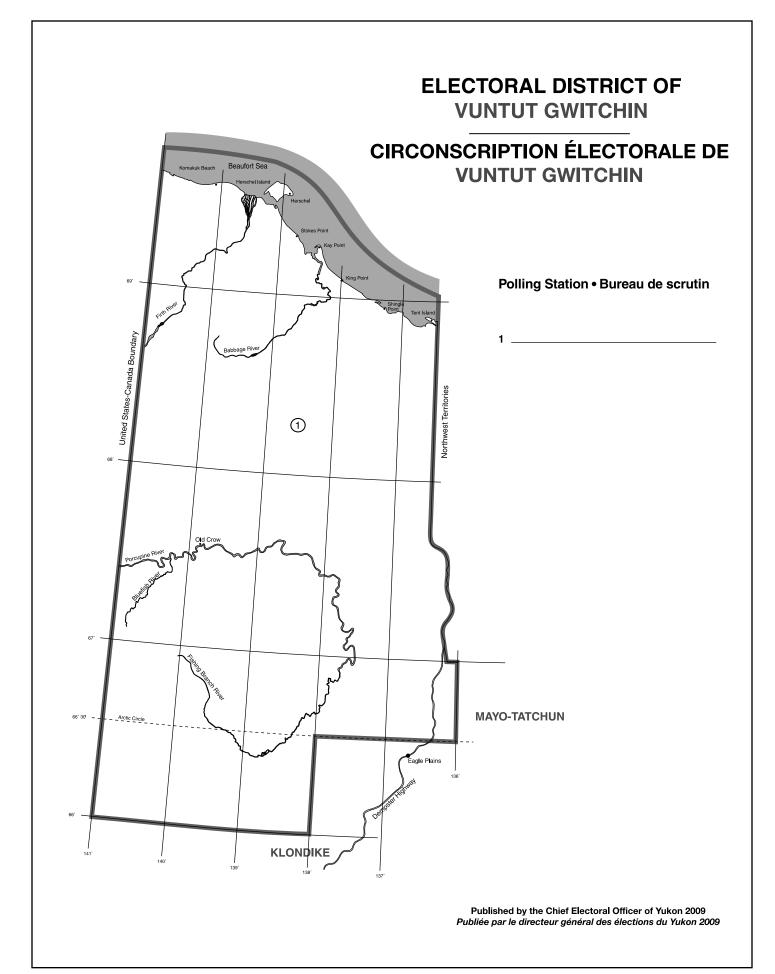
Polling Stations			Candidates				
Locations	No.	Cherish Clarke (YL)	Kate White (ND)	Samson Hartland (YP)	Rejected Ballots	Total Vote	Electors on List
Takhini Elementary School	1	78	198	100	1	377	587
Takhini Elementary School	2	30	69	40	1	140	220
Takhini Elementary School	3	24	57	48	-	129	276
Takhini Elementary School	4	65	77	66	_	208	432
Selkirk Elementary School	AP	25	56	61	-	142	_
WGH	-	1	_	1	-	2	_
WCC	_	1	1	-	1	3	-
Totals	7	224	458	316	3	1,001	1,552*

Majority for Kate White (ND) over:

Cherish Clarke (YL), 234 Samson Hartland (YP), 142

Percentage of electors who voted: 64.50 Number of electors who were sworn in: 37 Number of electors who voted by proxy: 19 Number of electors who voted by special ballot: 31

^{*} Includes the number of electors sworn in on polling day.



ELECTORAL DISTRICT OF VUNTUT GWITCHIN

RESULTS BY POLL

Candidates:

Garry Njootli (YP) Darius Elias (YL) Returning Officer:Renée CharlieDate of Writ:September 9, 2011Nomination Day:September 19, 2011Polling Day:October 11, 2011Date of Return:October 17, 2011

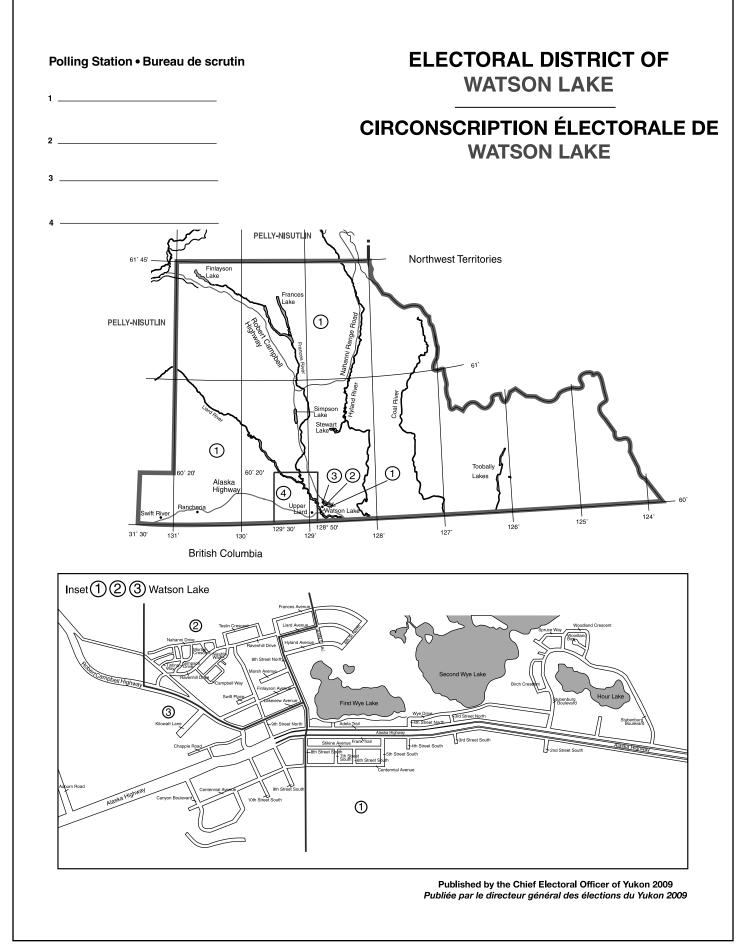
Polling Stations		Cand	idates			
Locations	No.	Gary Njootli (YP)	Darius Elias (YL)	Rejected Ballots	Total Vote	Electors on List
Old Crow	1	24	51	-	75	145
Old Crow	AP	27	42	-	69	-
WCC	_	1	_	-	1	_
Totals	3	52	93	-	145	154*

Majority for Darius Elias (YL) over:

Garry Njootli (YP), 41

Percentage of electors who voted: 94.15 Number of electors who were sworn in: 9 Number of electors who voted by proxy: 0 Number of electors who voted by special ballot: 12

^{*} Includes the number of electors sworn in on polling day.



ELECTORAL DISTRICT OF WATSON LAKE

RESULTS BY POLL

Candidates:

Thomas Slager (YL) Patti McLeod (YP) Liard McMillan (ND) Patricia Gilhooly (IN) Returning Officer:Laurel ColeDate of Writ:September 9, 2011Nomination Day:September 19, 2011Polling Day:October 11, 2011Date of Return:October 17, 2011

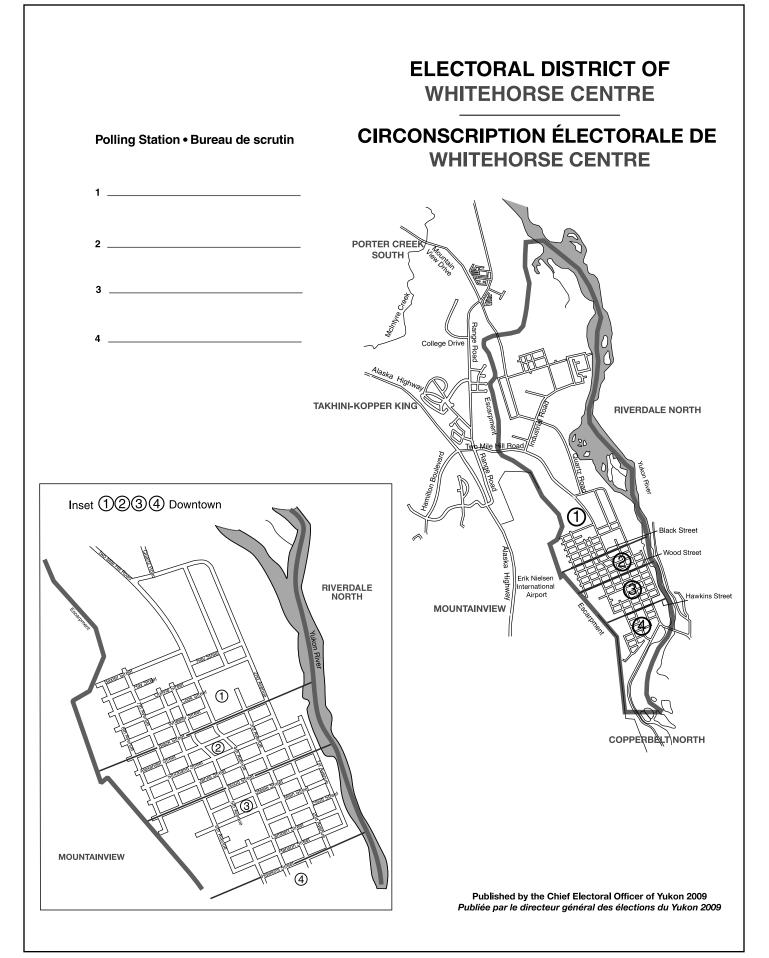
Polling Stations Candidates								
Locations	No.	Thomas Slager (YL)	Patti McLeod (YP)	Liard McMillan (ND)	Patricia Gilhooly (IN)	Rejected Ballots	Total Vote	Electors on List
Watson Lake	1	37	66	36	17	_	156	254
Watson Lake	2	65	55	43	10	_	173	232
Watson Lake	3	21	43	65	4	_	133	161
Watson Lake	4	7	20	38	1	_	66	117
Watson Lake	AP	35	92	59	15	_	201	_
WCC		_		1	1	_	2	
Totals	6	165	276	242	48	-	731	845*

Majority for Patti McLeod (YP) over:

Thomas Slager (YL), 111 Liard McMillan (ND), 34 Patricia Gilhooly (IN), 228

Percentage of electors who voted: 86.51 Number of electors who were sworn in: 81 Number of electors who voted by proxy: 33 Number of electors who voted by special ballot: 9

^{*} Includes the number of electors sworn in on polling day.



ELECTORAL DISTRICT OF WHITEHORSE CENTRE

RESULTS BY POLL

Candidates:

Liz Hanson (ND) Marian C. Horne (YP) Patrick Singh (YL) Returning Officer:Frances LandrethDate of Writ:September 9, 2011Nomination Day:September 19, 2011Polling Day:October 11, 2011Date of Return:October 17, 2011

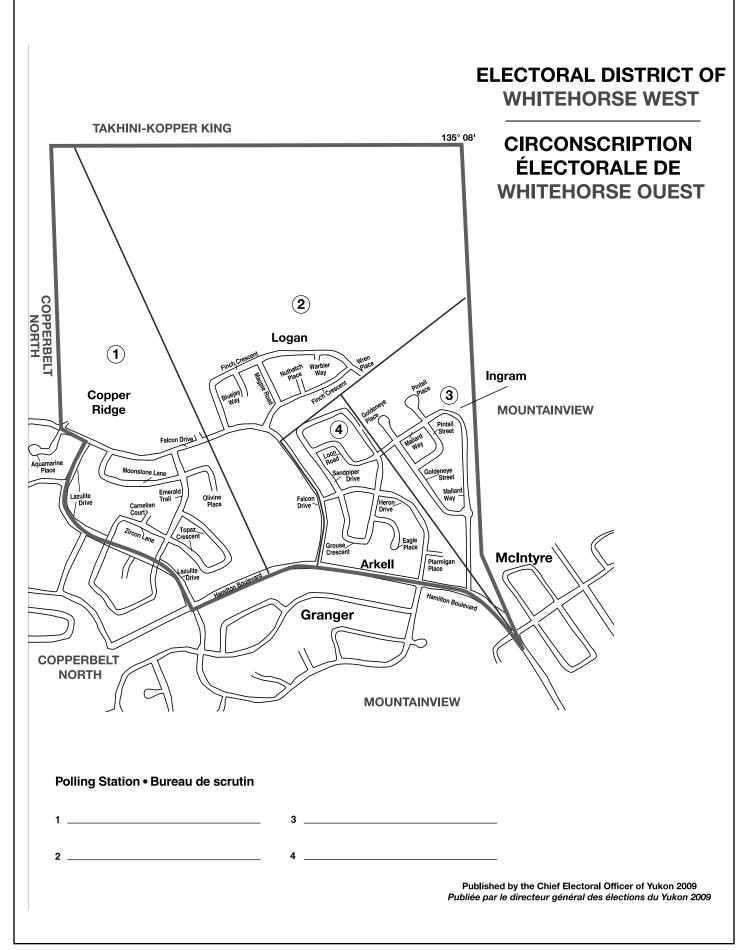
Polling Stations			Candidates				
Locations	No.	Liz Hanson (ND)	Marian C. Horne (YP)	Patrick Singh (YL)	Rejected Ballots	Total Vote	Electors on List
Westmark Whitehorse	1	111	35	18	3	167	321
Westmark Whitehorse	2	126	41	25	5	197	342
Westmark Whitehorse	3	105	48	30	4	187	293
Westmark Whitehorse	4	73	36	19	1	129	245
Selkirk Elementary School	AP	105	41	12	2	160	_
WGH	_	2	1	_	-	3	_
WCC	_	3	_	_	_	3	_
Totals	7	525	202	104	15	846	1,249*

Majority for Liz Hanson (ND) over:

Marian C. Horne (YP), 323 Patrick Singh (YL), 421

Percentage of electors who voted: 67.73 Number of electors who were sworn in: 48 Number of electors who voted by proxy: 22 Number of electors who voted by special ballot: 27

^{*} Includes the number of electors sworn in on polling day.



ELECTORAL DISTRICT OF WHITEHORSE WEST

RESULTS BY POLL

Candidates:

Elaine Taylor (YP) Louis R. Gagnon (ND) Cully Robinson (YL) Returning Officer:Ada RienksDate of Writ:September 9, 2011Nomination Day:September 19, 2011Polling Day:October 11, 2011Date of Return:October 17, 2011

Polling Stations			Candidates				
Locations	No.	Elaine Taylor (YP)	Louis R. Gagnon (ND)	Cully Robinson (YL)	Rejected Ballots	Total Vote	Electors on List
École Émilie-Tremblay	1	173	30	61	2	266	373
École Émilie-Tremblay	2	104	31	86	1	222	283
École Émilie-Tremblay	3/4	97	23	52	1	173	275
Selkirk Elementary School	AP	48	10	10	_	68	_
Totals	4	422	94	209	4	729	961*

Majority for Elaine Taylor (YP) over:

Louis R. Gagnon (ND), 328 Cully Robinson (YL), 213

Percentage of electors who voted: 75.86 Number of electors who were sworn in: 30 Number of electors who voted by proxy: 8 Number of electors who voted by special ballot: 13

^{*} Includes the number of electors sworn in on polling day.

